VALUE CHAIN ANALYSIS OF THE WILD CAUGHT SEA CUCUMBER FISHERY IN FIJI



ACKNOWLEDGEMENTS

Firstly, we would like to thank all the communities, middlemen, transporters, exporters, market sellers and restaurant employees for participating in this study, and sharing their knowledge and experience of the fishery. We also thank Aisake Batibasaga and Joji Vuakaca from the Department of Fisheries for their support and guidance. We are most grateful to Department of Fisheries staff Nanise Kuridrani, Epeli Tawake and Josese Roko, Wildlife Conservation Society (WCS) staff Sirilo Dulunaqio, Akanisi Caginitoba and Waisea Naisilisili, Kolinio Musudroka (WWF) and volunteers Unaisi Mara, Eleni Mocelutu and Tarusila Veibi for assisting with the surveys. Steve Purcell (Southern Cross University), Hampus Erikkson (WorldFish), Rhona Barr (Conservation Strategy Fund) and Stacy Jupiter (WCS) provided invaluable advice on the survey design. This work would not have been possible without the generous support of the David and Lucile Packard Foundation (#2014-40154, #2015-41007) and John D. and Catherine T. MacArthur Foundation (13-104090-000-INP).

This study was supported by grants from the David and Lucile Packard Foundation (Grant #2014-40154, #2015-41007) and the John D. and Catherine T. MacArthur Foundation (Grant #13-104090-000-INP).

© 2016 Wildlife Conservation Society and the Fiji Department of Fisheries.

All rights reserved. This publication may not be reproduced in whole or in part and in any form without the permission of the copyright holders. To obtain permission, contact the Wildlife Conservation Society's Fiji Country Program, infofiji@wcs.org, and Department of Fisheries.

Cover photos: (background) Sangeeta Mangubhai (circles right to left) Sangeeta Mangubhai (1), Watisoni Lalavanua (2), Stacy Jupiter (3), Yashika Nand (4-6), Ravinesh Ram (7).

Layout and design: Diana Kleine

This document should be cited as: Mangubhai S, Nand Y, Ram R, Fox M, Tabunakawai-Vakalalabure M, Vodivodi T (2016) Value chain analysis of the wild caught sea cucumber fishery in Fiji. Wildlife Conservation Society and Fiji Department of Fisheries. Report No. 02/16. Suva, Fiji, 66 pp. ISBN-10: 0-9792418-6-3 ISBN-13: 978-0-9792418-6-4

VALUE CHAIN ANALYSIS OF THE WILD CAUGHT SEA CUCUMBER FISHERY IN FIJI



Sangeeta Mangubhai Yashika Nand Ravinesh Ram Margaret Fox Margaret Tabunakawai-Vakalalabure Tevita Vodivodi

INTRODUCTION	4
METHODOLOGY	6
Conceptual framework	6
Value chain analysis questionnaire	8
RESULTS AND DISCUSSION	10
Overview of the sea cucumber fishery in Fiji	11
Customers and product requirements	13
International consumers	13
Domestic consumers	14
Sea cucumber harvesting in Fiji	15
Processing sea cucumbers and value adding	17
Fisher Processors	18
Local traders	19
Exporters	21
Product value	23
Income profiles of key players	27
Fishers	27
Fisher Processors	30
Local Traders	31
Exporters	32
Local Market Sellers	33
Restaurants	33
Product spoilage and wastage	34
Activities and costs	35
Fishers	35
Local Traders	36
Exporters	37
Supporting services - boat owners	38
Enforcement	38
Underwater breathing apparatus (UBA)	39
CONCLUSIONS	40
RECOMMENDATIONS	42
REFERENCES	44
LIST OF TABLES	45
LIST OF FIGURES	46
APPENDICES	47

INTRODUCTION

Sea cucumbers, which are largely traded in a smoked dry-form referred to as bêche-de-mer or trepang (*Adams 1992*), are high in protein and important amino acids and consumed mainly by Chinese and other Southeast Asians for health and medicinal benefits (*Purcell 2014*). Over 3 million people are involved in sea cucumber collection (*Purcell et al. 2011*), across 83 countries with over 90% of the world's tropical coastlines participating in the trade (*Eriksson et al. 2015*). The main consuming countries are mainland China, Hong Kong, Taiwan, Singapore and

Malaysia (Ram et al. 2016).

The trading of sea cucumbers in the Pacific started in the early 1800s and is currently a multi-million dollar industry in the region, second only to tuna with some 21 sea cucumber species making up 90% of the trade *(Carleton et al. 2012)*. In the Pacific the sea cucumber fishery is characterised by: (i) heavily over-exploited stocks with most individuals below the reproductive size; (ii) a boom-and-bust history of exploitation; (iii) increase in trade of value low species as high values species are depleted; and (iv) loss of value due to poor-processing by local communities *(Anderson et al. 2011; Carleton et al. 2012)*.

Curryfish Stichopus hermanni is a medium value species in the sea cucumber trade. © Stacy Jupiter/WCS



Furthermore, sea cucumbers play an important ecological role by contributing to calcium bioavailability (Schneider et al. 2011), nutrient cycling by feeding on detritus and live organic matter and contributing to bioturbation (Ulthicke 2001), and hosting other species (Purcell and Eriksson 2015). The aeration and breakdown of stratified muddy and sandy sediments by sea cucumbers is thought to reduce microalgal biomass and algal blooms (Uthicke 1999, 2001). Sea cucumbers are also prey for starfish, crustaceans and fish in both shallow and deep waters (Anderson et al. 2011). Despite our growing understanding of the role sea cucumbers play within the ecosystems they inhabit, there is a lack of understanding of the short and long-term impacts concerning the removal of sea cucumbers from these ecosystems as a whole.

Sea cucumbers are an important source of income for local fishers, including women, and their export is considered one of the oldest trades in Fiji (Ram 2008; Ram et al. 2016). Fiji has traded sea cucumbers since 1813 with 600 tonnes exported between 1827 to 1835 (Pakoa et al. 2013). Stocks recovered following this initial exploitation, but the market was not profitable until mid-1980s when the trade was re-initiated in response to an increase demand from Asian markets, and export figures reached 717 tonnes. Hairy blackfish was a significant component of bêche-de-mer exports during the 1980s comprising 90% of catch and exports in 1988 (Preston 1988). There



Sea cucumbers drying in the sun in Vunidamoli village. © Margaret Fox/WCS

Dried sea cucumbers being sold in Yide Lu market in Guangzhou City in China. © Ravinesh Ram

were booms in sea cucumber exports in 1986-1987 and in 1996-1997, but since 1998 the export numbers dropped and have remained around 243 tonnes per year for a decade (*Fig. 10 in Pakoa et al. 2013, Fig. 2 Ram et al. 2016*). While many other Pacific Island countries have declared moratoria around their crashed stocks, Fiji has continued trading sea cucumbers, making it the fourth largest exporter in the Indo-Pacific after Indonesia, Philippines and Papua New Guinea (*Purcell et al. 2013, 2014a*).

The severe decline in sea cucumber populations throughout Fiji is of high concern. Despite Fiji's efforts to control the trade of sea cucumbers using a 76 mm size limit and an export ban in 1988 on the highly depleted sandfish (Holothuria scabra), population densities are some of the lowest recorded in the Pacific Island region (Pakoa et al. 2013), including in more remote provinces such as Lau (Jupiter et al. 2013). Exports for almost 50% of commercial species have declined (Pakoa et al. 2013), and all species densities in Fiji are lower than the average Pacific regional densities and those recommended for healthy stocks (Table 6 in SPC 2014). An increase in harvesting aided by Underwater Breathing Apparatus (UBA), especially in the Northern Fisheries Division, has meant that deeper water refuges for sea cucumbers between 15-80 m are now heavily exploited, and species such as amberfish, brown sandfish, elephant trunkfish and tigerfish are progressively being wiped out (Pakoa et al. 2013).

Despite efforts to undertake in-water resource assessments, there has been

little effort to map out and understand the supply chain in Fiji. Mapping out the markets is valuable for understanding the factors that might constrain the function or performance of a fishery, the value chain players, the enabling environment (e.g. policies, institutions, infrastructure) that surround a fishery, and the service providers that support the value chain operations.

In 2015, the Wildlife Conservation Society (WCS) and Department of Fisheries conducted a value chain analysis of the wild caught sea cucumber industry on the islands of Viti Levu and Vanua Levu in Fiji. The objective of the study was to understand the relationships and linkages between buyers, processors, sellers, and other service providers, and to identify opportunities and constraints to industry growth and competitiveness in Fiji through the value chain lens. Value chain analysis was selected because it examines the industry in detail across all the market players, and assesses their investments along the wild caught sea cucumber supply chain. This work was timely, given that the Department of Fisheries is drafting a national management plan for sea cucumbers and regional efforts to address the overexploitation of this fishery.

METHODOLOGY

Conceptual framework

A value chain analysis (VCA) is a detailed description of a full range of activities and services required to bring a raw product from its initial state to a marketable commodity for delivery to final customers (Kaplinsky and Morris 2000). The value chain is a market-focused collaboration amongst a set of key players known as input suppliers, producers, processors and buyers that conduct activities to produce and add value to the product, while holding different market power. VCA focuses on segmenting the different activities that add value in the production and sale of a product or service, and allows for a better understanding of the constraints and opportunities within each segment, as well as the context in which the chain operates. While the chain remains similar for all products and services, the roles of key players are based on demands from the end market.

A two-step VCA was conducted for the wild caught sea cucumber fishery in Fiji. Firstly, using expert knowledge within the Department of Fisheries, WCS and James Cook University (JCU) the wild caught sea cucumber supply chain was qualitatively mapped out for Fiji and a list compiled of known exporters, middlemen, agents and villages active in the fishery (Fig. 1). Secondly, a VCA questionnaire was developed in consultation with experts from WorldFish, JCU and Southern Cross University (SCU), and by adapting questionnaires designed by the Conservation Strategy Fund (CSF) and SCU for Palau and parts of Fiji, respectively. The questionnaire was divided into eight parts for each of the players initially identified and a ninth part specifically for enforcement agencies (Appendix 1).

Women processing sea cucumbers. © Watisoni Lalavanua/WCS The questionnaire provided a quantitative approach designed to address five key questions (*adapted from Brown et al. 2010*):

- i. Who are the key players in the value chain, what roles do they each play and what is their relationship to each other?
- ii. What are the activities that add value to the product along the value chain?
- iii. What are the species, grades, volumes and product requirements?
- iv. What is the flow of payment along the value chain, and how are prices determined?
- v. What are the challenges faced by different players along the value chain and how can these be overcome?



Fisheries officer interviewing a sea cucumber fisher at the local markets. © Yashika Nand/WCS

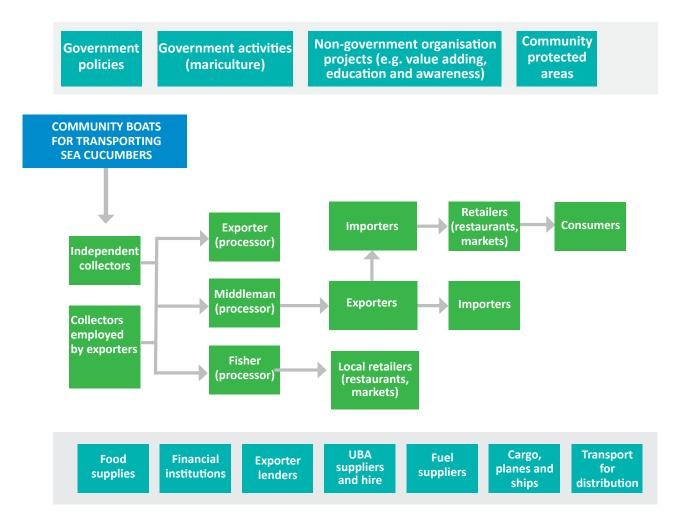


Figure 1. Mapping out the sea cucumber fishery using expert knowledge from the Department of Fisheries, Wildlife Conservation Society and James Cook University. Top blue shaded boxes are external factors that might affect the value chain. Bottom blue shaded boxes are other supporting services that might benefit from the Fiji sea cucumber fishery.

Study area

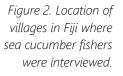
A VCA questionnaire was conducted on Vanua Levu and Viti Levu between 19 February to 9 April, 2015. A total of 335 people were interviewed consisting of 155 fishers who only sell a raw product, 79 fishers that process sea cucumbers, 74 middlemen, agents or processors, 8 community boat drivers, 7 market sellers, 66 restaurant staff or owners, and 7 exporters. Of the fishers interviewed, 87 were women (37.2%) and 147 were men (62.8%), residing in 25 villages across 12 districts and 7 provinces (Table 1, Fig. 2). In addition, six officers were interviewed from the Department of Fisheries as the lead fisheries enforcement agency. Despite sea cucumbers largely being consumed by customers in China and Hong Kong, funding limited this VCA to Fiji.

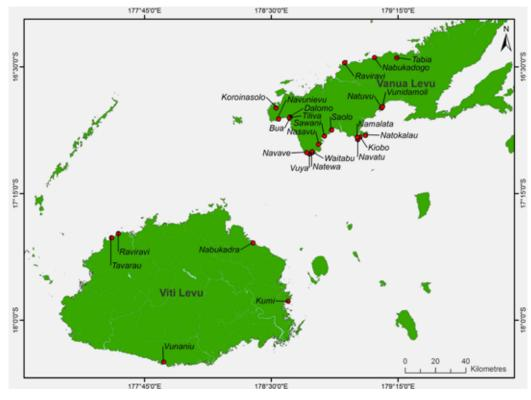
For the island of Vanua Levu, sites surveyed in Bua and Cakaudrove provinces were based on recommendations from the Department of Fisheries, environmental NGOs and academics with experience working with the sea cucumber industry. However, as exporters and middlemen buyers were interviewed it was clear that to get a more complete picture and understanding of the fishery, the study should be extended to villages in Macuata Province and to the provinces of Ba, Ra, Serua and Tailevu on the island of Viti Levu (*Fig. 2*).

Value Chain Analysis questionnaire

Two teams were established for the VCA study. One team focused on interviewing fishers, buyers/middlemen and boat drivers based in villages, while the second team focused on interviewing middlemen, agents and exporters based in towns, including the capital city of Suva. The two teams were in telephone contact and kept each informed of any emerging players in the value chain. For example, if fishers in villages provided the names of the middlemen, agents or exporters they sold to in towns, these were shared with the second team who would then try to find and interview these people or representatives of their companies.

The questionnaire for fishers focused around questions relating to harvesting strategies, fishing efforts, costs of equipment and perishable goods (e.g. fuel), catch species and volumes, market access, livelihood dependency and income satisfaction (see Questionnaire 1, Appendix 1).







Conducting interviews with a local middleman. © WCS

Additional questions were asked to understand perceptions of resource change and community management strategies being implemented. Those fishers, middlemen and agents that processed sea cucumbers were asked about processing techniques, purchasing and selling prices (broken down by grades and sizes where applicable), staffing, input costs (e.g. equipment, perishable goods), livelihood dependency and income satisfaction (see Questionnaire 2, Appendix 1). The questionnaire for exporters focused on species and volumes of sea cucumbers bought and sold (broken down by grades and sizes), purchasing and selling prices, export countries, number and size of shipments, operations costs, quality issues (relating to processing), and areas for growth for the industry (see Questionnaire 5, Appendix 1). The two questionnaires for local markets and restaurants focused on purchasing and selling prices, levels of processing or other types of valueadding, livelihood dependency and income satisfaction (see Questionnaires 8-9, Appendix 1). Boat owners who provided transport to sea cucumber fishers were asked about the number of fishers that used their services, the frequency and duration of trips and the costs associated with running their business (see Questionnaire 3, Appendix 1). All currency throughout this report is in Fijian dollars (FJD) unless stated otherwise. At the time of the surveys 1 FJD was equivalent to 0.49 USD.

Table 1. The provinces, districts and villages where sea cucumber fishers were interviewed on the islands of Viti Levu and Vanua Levu.

Island	Province	District	Village
Vanua Levu	Bua	Bua	Bua Koroinasolo Navunievu Tiliva
		Kubulau	Kiobo Namalata Natokalau Navatu
		Nadi	Nasavu Sawani
		Vuya	Natewa Navave Vuya Waitabu
		Wainunu	Saolo
	Cakaudrove	Wailevu West	Natuvu Vunidamoli
	Macuata	Macuata	Nabukadogo Raviravi
		Sasa	Tabia
Vitu Levu	Ва	Nailaga	Raviravi Tavarau
	Ra	Nakorotubu	Nabukadra
	Serua	Serua	Vunaniu
	Tailevu	Verata	Kumi

RESULTS AND DISCUSSION

Fiji is a major trader of sea cucumbers in the Pacific region. Of the 27 species present in Fiji, the VCA found 22 species of sea cucumbers are collected and exported from the islands of Viti Levu and Vanua Levu, including sandfish which is currently banned for export from Fiji (*Table 2*).



Sandfish © Sangeeta Mangubhai/WCS



White teatfish Watisoni Lalavanua/WCS



Golden sandfish Watisoni Lalavanua/WCS



Prickly redfish Watisoni Lalavanua/WCS



Leopardfish and Eye-spot curryfish Watisoni Lalavanua/WCS



Black teatfish © Stacy Jupiter/WCS

Table 2. Trade, Fijian and scientific names for sea cucumber species collected in Fiji for export, and their considered value in the trade. IUCN Red List of Threatened Species: Endangered with Extinction (**), Vulnerable to Extinction (*)

TRADE NAME	FIJIAN NAME	SCIENTIFIC NAME	VALUE
Sandfish**	Dairo	Holothuria scabra	Very High
White teatfish*	Sucuwalu	Holothuria fuscogilva	Very High
Black teatfish**	Loaloa	Holothuria whitmaei	High
Deepwater redfish*	Tarasea	Actinopyga echinites	High
Golden sandfish**	Dairo kula	Holothuria lessoni	High
Greenfish	Dri-votovoto, Barasi	Stichopus chloronotus	High
Prickly redfish**	Sucudrau	Thelenota ananas	High
Surf redfish*	Vula ni cakau	Actinopyga mauritiana	High
Amberfish	Basi	Thelenota anax	Medium
Brown sandfish	Vula	Bohadschia vitiensis	Medium
Chalkfish	Mudra	Bohadschia marmorata	Medium
Curryfish*	Laulevu	Stichopus hermanni	Medium
Deepwater blackfish	Dri ni cakau	Actinopyga palauensis	Medium
Dragonfish	Katapila	Stichopus horrens	Medium
Flowerfish	Senikau	Pearsonothuria graeffei	Medium
Hairy blackfish*	Dri, Driloa	Actinopyga miliaris	Medium
Leopardfish/tigerfish	Vulu wadrawadra	Bohadschia argus	Medium
Pinkfish	Loli piqi	Holothuria edulis	Medium
Snakefish	Yarabale	Holothuria coluber	Medium
Stonefish	Dri vatu	Actinopyga lecanora	Medium
Elephant trunkfish	Tina-ni-dairo,	Holothuria fuscopunctata	Low
Lollyfish	Loliloli	Holothuria atra	Low



Curryfish © Sangeeta Mangubhai/WCS



Hairy black fish © Steven Purcell



Deepwater redfish © Steven Purcell

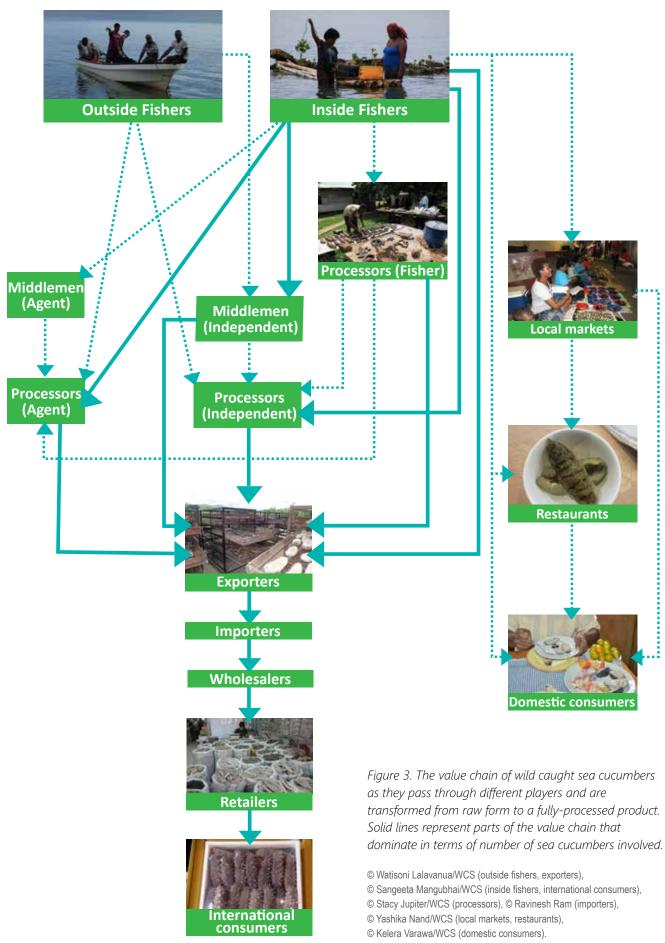
Dried Actinopyga

© Watisoni Lalavanua/WCS

flammea and

surf redfish

Overview of the Sea Cucumber Fishery in Fiji



Overview of the Sea Cucumber Fishery in Fiji

The flow of product and activities involved from the source to the final markets is shown in Figures 3 and 4. The VCA revealed there were four main players: (1) fishers, (2) processors (fishers, independent processors, agents for exporters), (3) middlemen (independent middlemen, agents for exporter), and (4) exporters (*Fig. 3*). For fishers, these include those that originate from within the village being interviewed, as well as fishers from outside villages. Smaller players involved in the trade were community boat drivers who specifically targeted sea cucumber fishers, as well as local market sellers and restaurants. In this report, middleman and exporter agents that buy, sell, and at times process sea cucumbers, are collectively referred to as local traders. Fishers that process sea cucumbers are presented separately throughout the report. Fishers, processors and local traders are sometimes referred to as the upstream players of the value chain, because they are the primary suppliers, while exporters are the downstream players (*Fig. 4*).

SORTING & SHIPPING RECEIVING REPROCESSING STORAGE CLASSIFYING Sea cucumbers The product is Fully processed Semi-processed Sea cucumbers sea cucumbers sea cucumbers are sorted by are packed in shipped are weighed and are reprocessed 50 kg sacks species, size overseas. sorted into pieces. and fully dried and graded lined with clear Semi-processed to meet the according to the plastic tops sea cucumbers exporters' species value. secured and are weighed, requirements. stored in a cool sorted and set dry place. aside for re-processing.

Figure 4. Value chain mapping of activities for the wild caught sea cucumber fishery in Fiji. © Sangeeta Mangubhai/ WCS (left top), © Ravinesh Ram (right top), © Watisoni Lalavanua/WCS (bottom)

Customers and Product Requirements

International consumers

Sea cucumbers are predominantly a commercial commodity that is exported from Fiji as a fully-processed product. Fiji exports largely to mainland China and Hong Kong, with smaller volumes exported to New Zealand, Taiwan, Australia and the United States of America (Fig. 5). Of the 22 species exported from Fiji, white teatfish, black teatfish and deepwater redfish have the highest market value, while brown sandfish, snakefish, pinkfish, lollyfish and chalkfish have the lowest value (Table 2). Prices fetched in Asian countries are determined by the species, size and quality of product. Fiji's sea cucumbers are largely considered to be of grade B in Asian countries, because of poor processing, which results in estimated losses of 10-50% for the final dried product (Ram et al. 2014).

Sea cucumbers are consumed raw, boiled, pickled or fermented on a daily basis for health purposes and/or for special occasions in gourmet soups or other Chinese delicacy dishes, especially for Chinese New Year celebrations (*Purcell* 2014). In the past, sea cucumbers were a high end food item reserved for the wealthy, but with a growing Asian middleclass population there is an increased demand for high end fisheries products like sea cucumbers (*Anderson et al.* 2011). The body wall of sea cucumbers is consumed reconstituted from a dried form or in a wet/frozen form in China, and the viscera

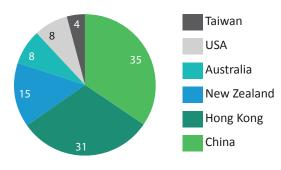


Figure 5. Target countries for sea cucumbers exported from Fiji. Numbers represent relative percentages.



and body wall are eaten raw or pickled in Japan and Korea (Fukunaga et al. 2004; Toral-Granda et al. 2008). According to traditional Chinese medicine sea cucumbers nourish the blood, treat disorders of the kidneys, and moisten the intestines (Bordbar et al. 2011). They are high in protein (at least 55%), low in fat and have mucopolysaccharides that are thought to reduce arthritis pain and help build the cartilage (Saito et al. 2002; Zhong et al. 2015). Asian customers purchase and consume sea cucumbers based on species, size and quality preferences. Higher prices are fetched for dried sea cucumbers that are straight, without damage to the skin, have a dark colour (for dark species), mild odour and are not covered by salt (Purcell 2014).

Processed sea cucumbers being sold in Yide Lu in China. © Ravinesh Ram

Customers and Product Requirements

Domestic consumers

A small number of sea cucumbers are consumed in villages or sold at local markets or restaurants in Fiji. Indigenous Fijians (iTaukei) eat a few sea cucumber species (e.g., sandfish and white teatfish) cooked in coconut milk (e.g. vakasoso, vakasekera). Consumption was higher on Vanua Levu with 29.2% of fishers there stating they sometimes or often consume sea cucumbers, compared to 7.4% of fishers on Viti Levu who only sometimes consume sea cucumbers (Table 3). Only a small percentage of sea cucumbers harvested are sold at local markets in Suva and Lautoka, largely to Chinese consumers and restaurants. Sandfish and white teatfish were the two main species sold at local markets throughout the year, mostly in heaps, with each heap comprising up to 12 animals, depending on the size. Local sellers, who are almost exclusively women, sold largely a raw (85.7%) rather than a cooked (14.3%) product in local markets. However, most

fishers stated they preferred to sell to local traders or exporters because they receive a better price than if they sold it directly themselves at local markets.

Of the 66 restaurants interviewed, only five (7.6%) served sea cucumbers. Sandfish or white teatfish are served year round as part of seafood, chicken, pork or mushroom dishes, with only Chinese customers ordering these dishes from the menu. Suva-based restaurants indicated there was no increase in demand around the Chinese New Year celebrations for sea cucumbers. Only one restaurant had golden sandfish listed in the menu, but it was not clear how often they sold this dish given it has not been seen in the local markets in recent years. Golden sandfish is listed as Vulnerable to Extinction under the IUCN Red List, and was not recorded in 2014 and 2015 resource surveys in Bua Province (WCS, unpublished data), and has been absent from export data for the last ten years (Pakoa et al. 2013).

Table 3. Consumption of sea cucumbers by local fishers in Fiji. Numbers represent relative percentages.

Island	Never	Rarely	Sometimes	Often
Vanua Levu	59.0	11.8	16.8	12.4
Viti Levu	88.9	3.7	7.4	0
Overall	63.3	10.6	5.4	10.6

White teatfish sold raw at the Suva market on Saturdays. © Sangeeta Mangubhai/WCS

Sandfish dishes sold in restaurants in Suva. © Sangeeta Mangubhai/WCS

Searching for sea

coral reefs.

cucumbers on shallow

© Sangeeta Mangubhai/WCS

Sea cucumber harvesting in Fiji

In Fiji, the average age of the men participating in the fishery was 36 and ranged from 19-70, while the average age of the women was 45 and ranged from 16-64. Sea cucumber harvesting is largely done by iTaukei communities by freediving (45.7%), gleaning/hand collection (42.4%) or with the use of UBA (11.9%) within their traditional fishing grounds (goligoli). The number and relative percentage of UBA fishers is likely to be an under-estimate given many fishers were hesitant to admit they used this gear type, and others refused to be interviewed. At the time of the study, the use of UBA for collecting sea cucumbers was prohibited, unless an exemption was granted. In Fiji, an exemption can be granted at the discretion of the Permanent Secretary of the Ministry of Fisheries and Forests for individual applicants who intend to use UBA, on the condition that there is evidence of insurance paid for divers, dive equipment are certified and checked by the Ministry of Labour officials, and all divers are certified to dive. Currently two exporting companies hold exemptions to harvest sea cucumbers using UBA. In late 2015, the Department of Fisheries submitted a paper to cabinet to ban the use of UBA and prohibit any exemptions being issued.

There were gender preferences for harvesting methods. Women preferred hand collection (64.6%) or free-diving (35.4%), while men preferred free-diving (52.2%), hand collection (38.9%) and UBA (8.9%). Most fishers (94.2%) were assisted by their family, friends and community members and only a small number (5.8%) harvested on their own.

Fishing effort and sea cucumber volumes



were highly dependent on the mode of transportation available to communities and travelling time to areas targeted for sea cucumbers. Fishers in Vanua Levu used motorised boats (64.9%, 19-24 feet long, 15 or 40 hp), boats without engines (4.6%) or bamboo (bilibili) rafts (2.9%) to get to harvest areas. Others walked to sites at low tide (23.6%) or swam (4.0%). In contrast, all Viti Levu fishers interviewed used motorised boats (18-28 feet long, 40 hp) to access harvest areas. However, the majority of fishers (90.9%) on both islands do not own motorised boats, but were renting from others in the village. This means part of their income from harvesting sea cucumbers goes to transport costs. This affects men in particularly, who have a greater preference for motorised boats (80.5%) compared to women (52.8%). Depending on their transportation mode, fishers spend <1 to 5 hours traveling to and from harvesting sites, with notable differences between the two main islands of Fiji. The majority of fishers in Vanua Levu spend less than an hour (52.3%) travelling to sites, compared to those on Viti Levu that spend one (47.4%) to two (23.7%) hours. This further supports the higher reliance Viti Levu fishers have on motorised boats to collect sea cucumbers from the wild.

Table 4. The volume and number of sea cucumbers collected by fishers on their last trip. SD=Standard Deviation. All figures have been rounded up to the nearest kg or number.

Island	Volu	ıme (kg)	Numbers		
	Range	Range Average ± SD		Average ± SD	
Vanua Levu	2-600	56 ± 96	2-3000	213 ± 479	
Viti Levu	1-250	23 ± 45	3-300	61 ± 60	
Overall	3-600	48 ± 85	2-3000	162 ± 397	

Sea cucumber harvesting in Fiji

Most fishers (75.9%) spent 3-5 days/week harvesting sea cucumber and between 3-5 or more hours per day out at sea. Harvesting is done at different times of the day and night, and is dependent on the tide. About a third (33.2%) of fishers harvest all year, while the remaining two thirds (66.8%) are more selective over what months they harvest sea cucumbers, preferring the months of October to March (47.5%) for harvesting, while April to September (19.3%) was the least preferred period for harvesting. Fishers generally need more money in the months building up to Christmas and early in the new year when they have to pay school fees and purchase other items for school

Women searching for invertebrates at low tide. © Sangeeta Mangubhai/WCS

Table 5. Perceptions of local fishers on the state of sea cucumber stocks. Numbers represent relative percentages. There was a wide range in the estimated volumes of sea cucumbers harvested from 2 to 600 kg by fishers on their last trip, suggesting that for some fishers this is an incidental catch-based fishery. Average trip volumes were higher on Vanua Levu (56±96 kg/trip) than Viti Levu (23±45 kg/trip) (*Table 4*). The reported numbers of sea cucumbers harvested were likewise highly variable from 2-3000 individuals

children (M. Fox, personal communication).

Islands	Depleted	Declining badly	Stable	Increasing	Increasing greatly
Vanua Levu	3.7	39.9	20.2	30.3	5.9
Female	2.9	24.6	18.8	46.4	7.3
Male	4.0	49.0	21.0	21.0	5.0
Viti Levu	17.1	65.7	14.3	2.9	-
Female	16.7	75	8.3	-	-
Male	17.4	60.8	17.4	4.4	-
Overall	5.8	43.9	19.3	26.0	4.9

by fishers on their last trip, with higher numbers collected on Vanua Levu (213±479 individuals/trip) compared to Viti Levu (61±60 individuals/trip) (Table 4). This variability likely reflects the condition of the resource between the two islands, and differing fishing practices, i.e. some fishers collected sea cucumbers opportunistically while targeting finfish or gleaning, while others are fishing specifically for sea cucumbers. There were notable differences between the reported numbers and volumes collected by men and women. Women collected about 17.2% less sea cucumbers numerically, and 56.2% less sea cucumbers volumetrically (kg) compared to men. Once collected, the majority of fishers hold onto their product for one day or less (62.1%), and only some hold onto their product for 2-7 days (31.0%) or periods of up to a month (6.9%).

Local communities have been using a number of traditional and modern fisheries management tools to improve the stocks and general condition of their fishing grounds (Jupiter et al. 2014). Tabu areas (periodically harvested closures; 54.5%) and size limits (20%) were the most widely used management tools by local communities. Just under half the fishers (47.9%) interviewed stated that stocks were depleted or had declined badly, while just over a guarter of fishers stated stocks were increasing or increasing greatly (25.8%) (Table 5). Only 19.3% of fishers stated cucumber stocks were stable. The perceptions of healthy or stable stocks are not consistent with biological surveys that have shown sea cucumber densities are very low around Fiji (Pakoa et al. 2013; Jupiter et al. 2013; WCS, unpublished data) and below regional densities for all species (SPC 2014). Perceptions of stock declines were higher in Viti Levu (82.2%) compared to Vanua Levu (43.6%), likely reflecting the differences in the health of stocks between the islands (Table 5). Overharvesting (49.3%) and changes in fishing gear (15.5%) were the two main reasons given by fishers for their perceived declines in stocks.

Processing sea cucumbers and value adding

Post-harvest processing of sea cucumber is the conversion of a raw product into a non-perishable form that can be stored in dry, conditions commonly known as bêche-de-mer (Ram et al. 2015, 2016). Processing both adds value to the final product and if done correctly (e.g. proper salting, drying times, etc.), will prevent spoilage. Losses will be less if the product is transferred to distant markets. Individual species of sea cucumber have different skin textures and tolerance to stress, hence processing techniques are species specific (Fig. 6, see also Purcell 2014). Processing methods of sea cucumbers in Fiji have been used since the 1800s and the techniques have very few modifications. There are several stages of processing that are conducted in different sequences, depending on the buyer specifications and expertise of a supplier/processor. More complete processing is done by local traders and exporters in order to meet quality demands of the international market.



A fisher from Fulaga village in southern Lau Province drying sea cucumbers in the sun. © Stacy Jupiter/WCS

Figure 6. General steps for processing sea cucumbers in Fiji. Source: adapted from Purcell (2014) © Sangeeta Mangubhai/WCS (1, 6, 7), © Yashika Nand/WCS (2, 4), © Watisoni Lalavanua/WCS (3, 5)



Seagrass beds at Natokalau village provide important habitat for sea cucumbers. © Sangeeta Mangubhai/WCS

Processing sea cucumbers and value adding

Fisher Processors

The majority of fishers sell sea cucumbers in raw form (76.5%), and only a small number complete the first stage of processing (salting and/or first cook) (16.5%). Sea cucumbers are processed straight away to avoid spoilage and only a very small number of fishers (1.5%) stored animals in a freezer for sale later to local traders. Men and women generally process their own sea cucumbers (67.3%) or with their spouse (28.6%). Men generally worked with a wider diversity of fishers to collect sea cucumbers for processing, whereas women preferred to largely collect on their own (60.6%) or source them from immediate family members (27.3%) (Table 6).

Table 6. Shows where fishers who do processing get their sea cucumbers from, and whom they process with. Numbers are relative percentages.

Fishing camps were documented in Vanua Levu (Vunidamoli, Vuya and Nasavu) and Viti Levu (Raviravi and Tavarau), with 11.7% sea cucumber fishers camping away from

Self	Spouse	Family	Friends	Local fishers	Other
60.6		27.3	12.1	-	
37.7		16.4	9.8	29.5	6.6
45.7		20.2	10.6	19.1	4.3
76.0	20.0	4.0			
58.3	37.5	4.2			
67.3	28.6	2.0			
	60.6 37.7 45.7 76.0 58.3	60.6 37.7 45.7 76.0 20.0 58.3 37.5	60.6 27.3 37.7 16.4 45.7 20.2 76.0 20.0 4.0 58.3 37.5 4.2	60.6 27.3 12.1 37.7 16.4 9.8 45.7 20.2 10.6 76.0 20.0 4.0 58.3 37.5 4.2	fishers 60.6 27.3 12.1 - 37.7 16.4 9.8 29.5 45.7 20.2 10.6 19.1 76.0 20.0 4.0 - 58.3 37.5 4.2 -

their village for 1-7 nights to collect sea cucumbers. Five fishers camped at Navave who worked for a local trader refused to be interviewed. Some of the fishers camping at Lekutu and Navakasiga districts were from Ovalau and Suva but harvesting in Bua Province. Only 4.7% fishers conducted post-harvest sea cucumber processing while camping away from their villages.

Fishers only partially-processed sea cucumbers prior to sale to local traders or exporters because they had not received sufficient training on the correct processing methods to use for different species, and/or they did not have key processing materials, such as rock salt. While Vanua Levu fishers had more opportunity for training in sea cucumber handling and processing than Viti Levu fishers, with the exception of Natuvu village, none of the fishers interviewed fully-processed sea cucumbers using the correct order and methods preferred by exporters. Natuvu village fully processed sea cucumbers, particularly sandfish from their village tabu area, with assistance from a former employee of one of the export companies, in order for it to meet exporter requirements. Those fishers with some knowledge of processing methods generally preferred to sell their products in semi-processed form, as some traders refuse to pay the market price for fully processed products (M. Fox, personal communication).

Fishers processing sea cucumbers in Lakeba (left) and at an exporter facility (right). © Watisoni Lalavanua/WCS





Local traders

Local traders, which includes processors (excluding fisher processors), middlemen and agents, generally purchased raw sea cucumbers for resale to exporters or other traders in a raw form or as a semior fully-processed product. The semiprocessed form is in a state that allows for further processing to improve quality and maintain nutrients (Ram et al. 2014), whereas fully-processed sea cucumbers are ready for export to international markets. Some local traders, a number of which are based in local villages, process the sea cucumbers they buy off local fishers (Table 7). While these traders complete many more processing steps than fisher processors, it is interesting to note that exporters will still do some level of reprocessing to improve the quality prior to export (R. Ram, personal communication). This suggests there is still room for adding value to sea cucumber products being produced by local traders in Fiji.

Independent processors mostly employed divers to collect sea cucumbers for them, but opportunistically purchase raw or semi-processed sea cucumbers from local fishers for reprocessing and/or sale to exporters. Independent middlemen were based in villages or the towns of Savusavu, Labasa or Nabouwalu, and purchased raw or semi-processed sea cucumbers which they then sold to other middlemen or directly to exporters. Agents



(i.e. middlemen employed by exporter companies) purchased sea cucumbers directly from fishers in villages and were based in Labasa and Lautoka.

At a local scale, it is common for local traders to grade sea cucumbers before sale. As expected, the quality of the final product is highly dependent on the knowledge and experience of individual traders and what training they have received on the processing steps required for the different species (Table 8). The majority of local traders on Vanua Levu (63%) stated they had not received any formal training, while those that did, had received training from other buyers (13.7%) or other fishers (13.7%). Viti Levu traders obtained their training largely from other buyers (66.7%).

Fisher processing
sea cucumbers on
Yadua Island in Bua
Province.
© Stacy Jupiter/WCS

Table 7. The different
levels of processing
done by local traders
at different sites.

Location	Gutted	Salted	First cook	Second cook	Dry/ Smoke	Deep freeze	Third cook
Vanua Levu							
Galoa Island	\checkmark	\checkmark	\checkmark	\checkmark	\checkmark		
Bua	\checkmark	\checkmark	\checkmark	\checkmark	\checkmark		\checkmark
Nadi	\checkmark	\checkmark	\checkmark	\checkmark	\checkmark		\checkmark
Vuya	\checkmark	\checkmark	\checkmark	\checkmark	\checkmark		\checkmark
Kubulau	\checkmark	\checkmark	\checkmark		\checkmark		
Savusavu	\checkmark	\checkmark	\checkmark	\checkmark	\checkmark		
Labasa	\checkmark	\checkmark	\checkmark	\checkmark	\checkmark		\checkmark
Wailevu West	\checkmark		\checkmark	\checkmark	\checkmark		
Taveuni	\checkmark	\checkmark	\checkmark	\checkmark	\checkmark	\checkmark	
Viti Levu							
Raviravi							
Tavarau							
Lautoka	\checkmark	\checkmark	\checkmark	\checkmark	\checkmark		\checkmark

Processing sea cucumbers and value adding

Table 8. Descriptions of sea cucumber processing techniques used for different species by local traders in Fiji. d=day(s), w=week(s)

,		5	
Type of processing	Processing steps	Processing time	Species processed
Semi process A (2 steps with different	Gut > Cook	1 d–1 w	black teatfish, brown sandfish, chalkfish, curryfish, deepwater redfish, dragonfish, elephant trunkfish, greenfish, lollyfish, pinkfish, snakefish, stonefish
combinations)	Gut > Dry	1.5 d–1 w	amberfish
	Gut > Salt	2-4 d	amberfish, black teatfish, brown sandfish, chalkfish, curryfish, deepwater blackfish, deepwater redfish, dragonfish, elephant trunkfish, flowerfish, greenfish, hairy blackfish, tigerfish, lollyfish, pinkfish, prickly redfish, snakefish, stonefish, surf redfish, white teatfish
	Soaked > Cook	2–3 d	lollyfish, pinkfish
	Cook > Dry	2–5 d	chalkfish, dragonfish, greenfish, lollyfish, pinkfish, sandfish
Semi process B (3 steps with different	Gut > Cook > Dry	1 d–2 w	amberfish, black teatfish, brown sandfish, chalkfish, curryfish, deepwater redfish, dragonfish, flowerfish, greenfish, hairy blackfish, lollyfish, pinkfish, sandfish, snakefish, stonefish, surf redfish
combinations)	Gut > Salt > Cook	1 d–1 w	black teatfish, brown sandfish, chalkfish, curryfish, deepwater blackfish, deepwater redfish, dragonfish, elephant trunkfish, flowerfish, golden sandfish, greenfish, hairy blackfish, tigerfish, lollyfish, pinkfish, prickly redfish, sandfish, stonefish, surf redfish, white teatfish
	Gut > Salt > Deep Freeze	2–3 d	black teatfish
	Gut > 1st Cook > 2nd Cook	1 w	chalkfish, curryfish, deepwater redfish, dragonfish, hairy blackfish, lollyfish, pinkfish, sandfish
	Soak in freshwater > Gut > Cook	2-3 d	amberfish, black teatfish
	Soak in freshwater > Cook > Deep Freeze	1 d–1 w	greenfish
Semi process C (4 steps in different combinations)	Gut > Salt > Cook > Dry	3 ds–3 w	amberfish, black teatfish, brown sandfish, chalkfish, curryfish, deepwater blackfish, deepwater redfish, dragonfish, elephant trunkfish, hairy blackfish, tigerfish, prickly redfish, sandfish, snakefish, stonefish, surf redfish, white teatfish
	Gut > Salt > 1st Cook > 2nd Cook	4 d-2 w	amberfish, black teatfish, brown sandfish, chalkfish, curryfish, deepwater blackfish, deepwater redfish, dragonfish, elephant trunkfish, hairy blackfish, tigerfish, greenfish, lollyfish, prickly redfish, snakefish, stonefish, surf redfish, white teatfish
	Gut > Salt > Cook > Deep Freeze	2-3 d	amberfish
	Gut > 1st Cook > 2nd Cook > Dry	2-7 d	brown sandfish, chalkfish, curryfish, deepwater redfish, dragonfish, sandfish
Semi process D (5 steps in	Gut > Salt > Cook > Dry > Deep Freeze	4-6 d	brown sandfish, deepwater redfish, elephant trunkfish, hairy blackfish, tigerfish, lollyfish, stonefish, surf redfish
different combinations)	Gut > Salt > 1st Cook > 2nd Cook > Dry	4 d–6 w	amberfish, black teatfish, chalkfish, curryfish, deepwater blackfish, deepwater redfish, dragonfish, elephant trunkfish, greenfish, hairy blackfish, tigerfish, pinkfish, prickly redfish, sandfish, snakefish, stonefish, white teatfish
Semi process E (7 steps)	Soak in freshwater > Gut > Salt > 1st Cook > 2nd Cook > Dry > Deep Freeze	4–60 d	deepwater blackfish, white teatfish
Complete process A (5 steps)	Gut > Salt > 1st Cook > 2nd Cook > Dry	4 d–6 w	flowerfish
Complete process A (6 steps)	Gut > Salt > 1st Cook > 2nd Cook > 3rd Cook >Dry	4–60 d	amberfish, blackfish teatfish, brown sandfish, chalkfish, curryfish, deepwater blackfish, deepwater redfish, dragonfish, elephant trunkfish, flowerfish, golden sandfish, greenfish, hairy blackfish, tigerfish, lollyfish, pinkfish, prickly redfish, sandfish, snakefish, stonefish, white chalkfish, white teatfish

Exporters

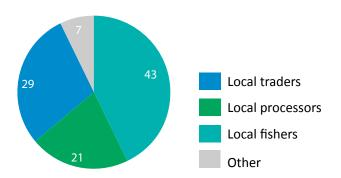
Sea cucumbers are collected by exporters directly from community fishing grounds or purchased through fishers or local traders are sorted by species, size and stage of processing at exporters' place of business. Exporters purchase raw/semiprocessed sea cucumber directly from local fishers (43%), from local traders (29%), local processors (21%) or others (7%) (Fig. 7). All exporters stated they preferred to process sea cucumbers themselves, especially high and medium value species, to ensure the correct processing technique is applied to each species to control the quality of the product for the export market and prevent wastage or value loss. Export company staff are involved in different stages of processing such as cooking, gutting, drying and sorting sea cucumbers on a rotational basis. They also provide some training to processors to ensure they process sea cucumbers to a standard and quality to meet export market demand.

Exporters apply three specific types of processing techniques (Fig. 8), which differ from those used by local traders (Table 8). These differences occur because exporters have a greater knowledge on the final product required by Asian consumers and make larger investments into the processing of sea cucumbers. For example, exporters use ovens rather than the sun to dry their product to gain greater control over the temperature and length of the drying process (48-72 hours). To process high commercial value species such as white teatfish and black teatfish, the majority of Fiji exporters adopt the "Exporter Process B" method (Fig. 8). For this method, the harvested species is first laid on a clean surface to flatten out the animal. The first cook is done in warm water for about 20-25 minutes, until the sea cucumbers attain a cylindrical shape and become hard and bouncy. After the first cook the sea cucumbers are removed and left on the clean surface to cool before cutting and gutting takes place. Once cooled, a neat straight cut is made on the middle dorsal surface, leaving an inch at either end, and the gut contents



are removed. The sea cucumbers are then salted for about 2–3 days and cooked for a second time and left in the sun to dry. The sea cucumbers are then cooked for a third time to correct the shape and close the gut cavity before the product is fully dried (*Ram et al. 2015*).

Medium and other high value species are processed using "Exporter Process A" or "Exporter Process B" type of processing sea cucumbers (Fig. 8). Deepwater redfish, brown sandfish, chalkfish, deepwater blackfish, prickly redfish, tigerfish, hairy blackfish, deepwater blackfish and surf redfish are processed using "Exporter Process A". The first steps involves making a small cut (2.5 cm) near the anus and the gut contents are emptied. For larger sized sea cucumbers, a single cut is made in the middle of the ventral surface to empty the gut contents. The sea cucumbers are then salted for about 2 days, before they are cooked for the first time for about 15-20 minutes depending on the size of the sea cucumber. Larger sea cucumbers take longer to process. After the first cook, the sea cucumbers are either



Fully-processed sea cucumbers at an exporter's facility. © Watisoni Lalavanua/WCS

Figure 7. Domestic purchase of sea cucumbers by exporters in Fiji.

Processing sea cucumbers and value adding



Cutting white teatfish.

All photos © WCS



Salting sea cucumbers.



Cooking in processing

facility.





Packing Actinopyga species for export.

Exporter Process A

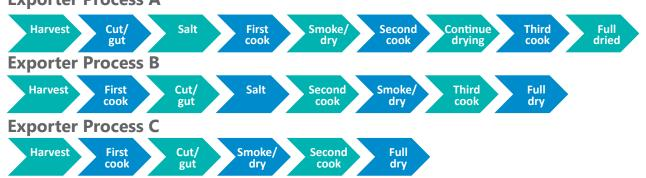


Figure 8. Different processing methods used by exporters for different species of sea cucumbers harvested in Fiji. smoked or dried in the sun. The smoking of sea cucumbers (versus drying in the sun) depends on the market preference. After drying (which usually takes a week), the sea cucumbers are then cooked for the second time to straighten the shape. During the drying process, salt crusts form on the skin which need to be washed off to ensure the drying is effective. The final third cook is only required to straighten any sea cucumbers that became bent during the drying process. The final cook is done for approximately 10–15 minutes in boiling water.

Other medium value species that require instant cooking after processing are greenfish, amberfish, curryfish, dragonfish,



flowerfish and snakefish that use the processing method outlined by "Exporter Process B" (Fig. 8). Curryfish, dragonfish, and greenfish are very fragile; they need to be processed as soon as they are harvested due to the risk of tissue degradation after harvest and prolonged storage. The first cook is done in warm water for 15-20 minutes followed by cutting and gutting the sea cucumber near the anal region (Purcell 2014), and salted for 2 days before they are cooked for the second time before drying. A third cooking is optional and is only required if animal became bent in the long drying process, and therefore needs straightening (Purcell 2014).

Sea cucumbers that are low value species such as elephant trunkfish, lollyfish and pinkfish are generally processed using "Exporter Process C" (*Fig 8*). The low value species, especially lollyfish and pinkfish, lose about 50% of their overall size when fully dried. The harvested sea cucumbers are cooked in warm water and cooled for about 20 mintes before they are cut and gutted. After gutting the sea cucumbers are sun-dried until they are hard as a rock. A second cook is only needed if the animal has become bent and needs to be restraightened.

Collecting dragonfish. © Watisoni Lalavanua/WCS

Product Value

There was very high variation in the prices received for different species, especially between men and women (*Table 9*), and between fishers and local traders (*Tables 10-11*). In general, fisher men receive a higher price for individual species than fisher women (*Table 9*). Prices per piece are largely used with local fishers (*Table 10*), whereas local traders and exporters deal in prices per kg (*Tables 11-12*).

The market value is highly dependent on post-harvesting and handling techniques and the quality of the final product. For example, white teatfish is valued at \$63/ kg on average in raw form, whereas the same species is valued at \$59-\$105/ kg depending on the grade as it moves up the value chain and value is added through local traders (*Table 11*). The same species is valued by exporters at \$170-\$469/kg depending on the quality of the final product (*Table 11*). As value is added, the price increased 3- to 4-fold for low,



medium and high-valued species (*Table 13*). More generally, high value species such as white teatfish, black teatfish, greenfish, prickly redfish, deepwater redfish in raw state fetched on average from \$1–\$200/kg by fishers but once processed from \$53–\$469/kg dry weight (*Table 11*). Similarly low and medium value species in raw state are traded for \$1–80/kg by fishers but after processing can fetch an exporter up to \$15–\$341/kg.

The large variation in prices for the raw product likely reflects the bargaining

Trade names	Price-wet-weight		Price-dry-	Price-dry-weight		r-piece 💦 🗖
	Women	Men	Female	Male	Female	Male
White teatfish	32.1	67.9		100.0	15.0	54.2
Stonefish	15.1	28.3	7.8	23.6	28.0	16.0
Hairy blackfish	9.2	27.1	10.0	22.0	11.0	17.1
Black teatfish	34.0	25.3	25	26.3	27.5	14.5
Greenfish	30.3	24.8	23.1	22.2	3.3	1.1
Prickly redfish	15.0	23.0	30.0	30.0		30.1
Curryfish	11.8	22.0	9.5	16.1	4.5	8
Deepwater blackfish	18.3	19.7	10.6	10.0	10.0	8.4
Snakefish	6.2	18.5	8.0	9.9		
Surf redfish	6.1	16.8	5.2	6.0		3.0
Brown sandfish	6.4	14.4	9	13.0	4.3	3.8
Deepwater redfish	10.7	14.3	24.5	24.6	7.7	10.2
Sandfish	9.6	13.4	20.0	8.8		
Pinkfish	2.8	11.1	5.0	3.0		20.0
Chalkfish	8.0	11.0	16.3	19.0	5.0	2.2
Leopardfish/tigerfish	7.0	10.7	6.0	8.5		4.9
Flowerfish	3.7	10.6	2.5	3.5	2.0	50.0
Lollyfish	5.0	9.6	11.1	8.7		
Amberfish		7.5	5.8	5.1		4.1
Elephant trunkfish	2.0	5.7				2.5
Dragonfish	7.1	5.0	2.8	18.5		2.0
Golden sandfish		4.5				

Packed and sealed fully-processed sea cucumbers, ready for export from Fiji. © Watisoni Lalavanua/WCS

Table 9. Differences in the averages prices received for sea cucumber species by fisher men versus fisher women, with those receiving the higher price highlighted in bold.

Product Value

power of the fishers. Discussions with fishers suggested that those traveling larger distances from their village to towns to sell to local traders or exporters had lower bargaining power, as there was a finite time to sell their raw product before it degraded. Some complained that their net profit was low, once they took into consideration the cost of the return bus ticket (see section 3.8.1).

Each key player has different systems of setting market value and grades for sea cucumbers. Fishers sell raw or semi-dried sea cucumber by piece or per kilogram, and a grading system is generally not applied (*Table 10-11*). As expected, the values for processed products are higher than in raw form (*Tables 11*). The same species moving along the value chain through local traders that include middleman, processors and exporter agents, will be graded based on exporter preferences on the quality of product. Most middlemen and exporter agents in Fiji prefer to buy raw sea cucumber rather than a partiallyprocessed product so that they can control the quality of the processing and therefore fetch higher prices.

Trade name	Fishers	Local traders (Grade A)	Local traders (Grade B)	Local traders (Grade C)
White teatfish	15-100 (50)	50-100 (75)	40-50 (45)	35 (35)
Prickly redfish	5-60 (30)	10-50 (23)	5-35 (20)	
Iowerfish	2-50 (26)			
Pinkfish	10-30 (20)			
Black teatfish	5-40 (18)	20-35 (27)		
Stonefish	7-28 (17)	13-20 (16)	2 (2)	7-10 (9)
lairy blackfish	5-65 (16)	8-20 (15)	15 (15)	10 (10)
eepwater redfish	4-15 (10)	15 (15)	5 (5)	
eepwater blackfish	5-10 (9)	20 (20)	15 (15)	
urryfish	1-30 (7)	9-30 (16)	8 (8)	6 (6)
halkfish	2-5 (3)			
.eopardfish/tigerfish	3-8 (5)	6-38 (15)	2-6 (4)	
mberfish	2-7 (4)	5-7 (6)	3-4 (4)	
Brown sandfish	2-5 (4)	3-6 (5)	1-5 (3)	
Surf redfish	2-5 (3)			
Elephant trunkfish	3	1-3 (2)	1-2 (2)	
Dragonfish	2			
Greenfish	1-10 (2)	1-8 (5)	6 (6)	3 (3)
Golden sandfish		10 (10)		

Table 10. Sea cucumber species and the range in prices (and average price) received per piece in raw form by fishers and local traders. Only the species for which data were provided are shown. All figures are in Fijian dollars rounded up to the nearest dollar.

> Range of sea cucumber species found on sandy sediments. © Chris Roelfsema



White teatfish at Savusavu market. © Yashika Nand/WCS



Flowerfish on coral rubble. © Sangeeta Mangubhai/WCS

Exporters provided details of their purchase price range, as value is added to sea cucumbers (*Table 12*). There are clear price differences between raw and full processed sea cucumbers. However, there are no

consistent differences in prices between a semi-dried versus a semi-processed product, reflecting a wide range in quality in partially-processed products and lack of a grading standard in Fiji.

Table 11. Sea cucumber species and the range in prices (and average price) received per kilogram, by different players when they sell their product in different forms. Grades A to C represent a semi/fully processed product. All figures are in Fijian dollars and are ordered from the highest to lowest prices fetched by exporters. *Asterisks indicate prices may be incorrect or reflect different sizes that that are being sold within the grade.

Common name	Exporter	Local trad	ers (middleman,	agents)	Fish	ers
	Fully processed	Grade A	Grade B	Grade C	Raw	Dry
White teatfish	170-469 (376)	35-250 (105)	25-150 (81)	15-150 (59)	20-200 (63)	100 (100)
Black teatfish	149-383 (304)	20-180 (50)	25-80 (61)*	15-70 (48)	5-80 (28)	15-30 (26)
Dragonfish	64-320 (256)	5-60 (30)	3-40 (20)	10-25 (18)	3-20 (6)	3-40 (13)
Deepwater blackfish	128-341 (233)	25-120 (48)	15-20 (18)	12-15 (14)	3-70 (20)	10-13 (10)
Greenfish	117-313 (226)	12-150 (88)	20-100 (63)	1-80 (43)	1-80 (26)	1-100 (23)
Deepwater redfish	107-341 (213)	5-100 (27)	5-40 (24)	10-40 (30)*	2-36 (13)	10-40 (25)
Sandfish	107-213	2-120 (60)	15-80 (58)	10-60 (43)	2-50 (12)	3-20 (13)
Curryfish	117-298 (200)	1.5-100 (40)	1-80 (31)	3-60 (26)	4-80 (20)	4-65 (14)
Stonefish	106-341 (139)	10-140 (38)	6-40 (16)	5-20 (12)	4-60 (26)	6-60 (16)
Prickly redfish	53-341 (194)	7-140 (57)	20-60 (40)	30 (30)	2-60 (23)	30 (30)
Hairy blackfish	85-298 (198)	10-180 (59)	8-100 (33)	5-80 (28)	3-60 (23)	10-40 (17)
Surf redfish	75-256 (139)	10-150 (38)	8-15 (11)	5-8 (7)	3-40 (15)	2-6 (6)
Golden sandfish	213				3-7 (5)	
Flowerfish	17-170 (94)	1-15 (6)	10 (10)	2-3 (3)	1-30 (9)	3-4 (3)
Amberfish	43-139 (92)	3-40 (12)	2-8 (5)	4	2-30 (8)	3-6 (6)
Leopardfish/tigerfish	64-128 (92)	5-70 (15)	3-30 (12)	20*	3-40 (10)	6-16 (7)
Brown sandfish	60-107 (79)	5-50 (13)	5-25 (13)	7	2-60 (13)	2-45 (11)
Snakefish	64-86 (75)	5-45 (13)			2-70 (15)	7-18 (9)
Elephant trunkfish	15-170 (58)	3-164 (48)	64 (64)	40	2-10 (5)	
Lollyfish	32-85 (38)	2-30 (6)	2-5 (3)	1-4 (3)	1-45 (8)	3-25 (10)
Chalkfish	21-53 (36)	2-25 (17)	6-25 (18)	5-25 (16)	1-50 (10)	7-35 (17.2)
Pinkfish	26-85 (26)	2-15 (6)	3	1	1-40 (9)	3-6 (4)

Product Value

Table 12. Range in exporter purchase prices as value is added to sea cucumbers. Averages are in parentheses, rounded up to the nearest Fijian dollar.

-					
Trade names	Price for fresh/raw (piece)	Price for fresh/raw (kg)	Price for semi- dried product (kg)	Price for semi- cooked/cooked & salted product (kg)	Price for fully dried processed product (kg)
White teatfish	25-50	20-120 (45)	100	40-100	80-220 (220)
Black teatfish	10-50 (40)	15-35 (30)	70-80	20-60 (60)	80-180
Dragonfish	1	1	15	5	30-100 (30)
Deepwater blackfish	10-30 (18)	25		50-60	120-160 (160)
Greenfish	0.5-1.5 (1)	120	40-60 (50)	40	80-150 (135)
Deepwater redfish	10-30 (20)		75	50-60 (50)	50-160 (155)
Sandfish		3-5			15-100
Curryfish	3-10 (9)	2-10	40-60 (50)	25-40 (33)	80-150 (130)
Hairy blackfish	5-16 (12)	10-27	70	40-60 (40)	80-150 (140)
Prickly redfish	15-35 (33)	5-40	70	60-70	100-160 (145)
Surf redfish	5-17 (10)	10-20	30-60 (45)	30-40 (35)	50-120 (115)
Stonefish	5-15 (11)	5-8 (9)	30	10-60 (10)	40-160 (110)
Flowerfish		1-1.5 (1.3)	5	3	10
Amberfish	2-8 (7)	6-7	15-20 (20)	15-20 (16)	25-65 (45)
Leopardfish/tigerfish	2-8 (8)	4-8.5 (9)	25-30 (28)	25-30 (28)	30-60 (57)
Brown sandfish	1.5-3 (2)	4-8 (8)	25	25-26 (26)	30-50 (47)
Snakefish		3-6 (4.7)	15-22 (22)	15-20 (20)	30-45 (38)
Elephant trunkfish	2-4 (3)	1-2	7-15 (15)	7-8	7-25 (16)
Lollyfish		1.5-4 (2)	10-15 (15)	10-15 (10)	10-40 (30)
Chalkfish		2.5-6 (4)	10	6	10-20 (20)
Pinkfish		2-5 (2)	9	6	10-40 (14)

Table 13. Percentage price gain as different sea cucumbers species are sold from fishers to local traders (in kg), fishers to exporters, and local traders to exporters. All figures are in Fijian dollars.

Common name	Fishers to local traders	Fishers to local traders	Fishers to exporters	Local traders to exp (fully processed		
	Raw/semi- dried sale	Raw sale	Dry product sale	Grade A	Grade B	Grade C
White teatfish	45-75	43-52	79-90	47-79	68-85	68-91
Black teatfish	81	25-81	92-95	53-87	79-83	82-90
Dragonfish	99	98	88-92	81-92	88-95	84-92
Deepwater blackfish	84	79	96-99	65-80	94-88	91-96
Greenfish	20	20	68-91	52-90	68-83	74-99
Deepwater redfish	78-96	60-64	88-97	71-95	88-95	88-91
Sandfish	80-95	50-96	91-97	44-98	62-86	72-91
Curryfish	93-98	33-90	78-94	66-99	73-99	80-97
Stonefish	88-95	50-94	82	59-91	88-94	94-95
Prickly redfish	75-95	29-71	88-91	59-87	82-62	91
Hairy blackfish	82-88	0-85	87-97	40-88	66-91	73-94
Surf redfish	80-83	0-87	98	41-87	89-94	93-97
Flowerfish	85	0-90	93-98	91-94	94	88-98
Amberfish	76-89	83-100	91-96	71-93	94-95	97
Leopardfish/tigerfish	86-87	20-88	88-97	45-92	77-95	84
Brown sandfish	84-87	20-84	58-89	53-92	77-92	93
Snakefish	87-90	40-87	79	48-92		
Elephant trunkfish	86-94	67-99		4-80	62	76
Lollyfish	85-90	25-87	67-71	65-94	94	95-97
Chalkfish	70-75	25-76	34-88	53-90	53-71	53-76
Pinkfish	80-88	0-67	93	82-92	96	99

Income Profile of Key Players

Fishers

The majority of fishers interviewed (62.8%) stated that sea cucumbers were the only marine resource they sold, with almost no differences in responses between men and women. Because fishers in Fiji do not use logbooks or keep track of household earnings, it is difficult to assess how much income is generated annually per household from this fishery. To overcome this, fishers were instead ask to recall how much they made on their last sale of sea cucumbers, and whether this figure was normal, more or less than what they usually earned.

Overall the VCA found fishers earned on average \$522 during their last sale of sea cucumbers, with most sales occurring recently (weeks rather than months ago) (Table 14). There was a large range in income on the last sale from \$17-\$6000, reflecting the level of effort and investments individual fishers make in this fishery. Women earned less than men, reflecting the differences in the species, number and volume of sea cucumbers collected. In the majority of cases, especially for Vanua Levu, sea cucumbers are contributing to fisher incomes more than any other livelihood (Table 14). Overall, most fishers indicated that their earnings on their last sale was within the range of what they normally earned (42.5%), with the remaining indicating it was more (23.6%) or less (33.9%) than previously earned. Interestingly, 75.1% of fishers stated they were 'very satisfied' or 'mostly satisfied' with the income they were earning. Only 24% indicated they were 'very unsatisfied' or 'mostly unsatisfied'.



Harvesting sea cucumbers. © Stacy Jupiter/WCS



Sea cucumber fishers from Vanua Levu were dependent on the sea cucumber fishery (44.2%), agriculture (23.0%), and then sales from other marine resources (11.5%) and kava (11.5%) for their livelihoods (Table 15). In contrast, sea cucumber fishers from Viti Levu stated they were dependent on sea cucumbers (48.5%), sales from other marine resources (36.4%), followed by agriculture (9.1%) for their livelihoods (Table 15). It is important to note the VCA specifically targeted communities that harvested sea cucumbers, and therefore these patterns should not be extrapolated to other communities. These results suggest that across both islands sea cucumbers are a critical source of income, but this is not the only livelihood they have.

The VCA documented high incomes being generated in Bua and Macuata through sea cucumbers sales (Table 16). Fishers are not limited their fishing to within their fishing grounds. For example, fishers from Ra appear to be fishing in waters around Vanua Levu, earning as high as \$1800/trip and on average \$453 on their last trip (Table 16). Fishers from Macuata and Cakaudrove also fished in the neighbouring province of Bua. Fishers from Tailevu do not fish within their fishing ground, likely because of depleted stocks. Fishers are selling to local traders and/or to two main companies Flysha Seafood Fiji Ltd and Gold Hold Seafood Ltd who have a presence in both Vanua Levu and Viti Levu.

White teatfish in a processing facility in Taveuni. © Sailasa Tagica

Income Profile of Key Players

Table 14. Fisher income made on the last sale of sea cucumbers and from other (non-sea cucumber) livelihoods. The higher income earner is highlighted in bold. Numbers are rounded up the nearest Fijian dollar. SD=Standard Deviation.

Location	Gender		Sea cuci	umbers		Other livelihoods				
		Min	Max	Mean	SD	Min	Max	Mean	SD	
Vanua Levu	All	19	6000	649	1034	0	6000	385	831	
	Female	45	2500	557	701	0	1000	250	229	
	Male	19	6000	709	1210	0	6000	447	989	
Viti Levu	All fishers	17	1800	216	417	0	1500	289	486	
	Female	28	200	77	83	0	60	35	21	
	Male	17	1800	259	471	0	1500	378	541	
Overall	All fishers	17	6000	522	916	0	6000	366	776	



Other livelihoods: selling of invertebrates at the Suva market. © Sangeeta Mangubhai/WCS



Other livelihoods: selling of seaweed at the Suva market. © Sangeeta Mangubhai/WCS

Table 15. Main Island Livelihoods Female Male All fishers livelihood of fishers Vanua Levu Fishing sea cucumbers 37.8 47.4 44.2 (%) in Vanua Levu 18.9 25.0 23.0 Agriculture and Viti Levu, broken 2.7 Fishing other resources 15.8 11.5 down by gender. Note Yaqona 24.3 5.3 11.5 that these figures only cover fishers within Weaving 8.1 2.7 communities that Copra 2.7 2.6 2.7 actively engage in the 2.6 1.8 Rent-boat owner sea cucumber fishery, Small artisanal business 5.4 1.8 who were targeted for 1.3 0.9 Salary this study. Viti Levu Fishing sea cucumbers 71.4 42.3 48.5 36.4 Fishing other resources 28.6 38.5 Agriculture 11.5 9.1 Salary 3.8 3.0 Small artisanal business 3.8 3.0

	_
	_
	2
_	
t	
	\smile

Table 16. Profile of sea cucumber fishers in Fiji. Average income is rounded up the nearest dollar, with the range provided in parentheses. d=day(s), w=week(s), mo=month(s), yr=year(s)

Island	Origin of fishers (province)	Collection area	Mean no. sea cucumbers harvested	Average income on last sale	Timeframe (Last sale)	Harvesting support	Buyer 🍣
Vanua Levu	Bua	Bua, Dama, Kubulau, Lekutu, Nadi, Navakasiga, Vuya, Wainunu	205 (8-1000)	460 (30-1500)	1 d–36 mo	Group, spouse, siblings, relatives, others	Flysha Seafood Fiji Ltd, Gold Hold Seafood Ltd, His Hand Trading Company Ltd, Middleman
	Cakaudrove	Nadi, Wailevu West	347 (8-860)	81 (14-212)	1 d-1 w	Spouse, siblings, parents, relatives, others	Gold Hold Seafood Ltd
	Macuata	Cokovata, Macuata, Sasa Bua, Lekutu, Navakasiga, Vuya	111 (25-298)	76 (32-120)	1 w	Spouse, siblings, relatives, friends, others	Flysha Seafood Fiji Ltd, Gold Hold Seafood Ltd
Viti Levu	Ва	Others	54 (4-140)	67 (15-207)	1 d-4 w	Spouse, siblings, friends, relatives, others	Amigo Trading Company Ltd, Gold Hold Seafood Ltd
	Ra	Cokovata, Macuata, Others	35-89	453 (156-1800)	1 d-1 w	Siblings, friends, relatives, crew boys from village	Flysha Seafood Fiji Ltd, Gold Hold Seafood Ltd
	Serua	Vasaratu, Others	22 (3-44)	139 (48-280)	1 w-5 mo	Friends, relatives	Flysha Seafood Fiji Ltd, Gold Hold Seafood Ltd
	Tailevu	Others	133 (30-300)	352 (70-1007)	2 mo-1 yr	Spouse, friends, relatives	Flysha Seafood Fiji Ltd, Gold Hold Seafood Ltd, Star Dragon General Trading Company Ltd

CALIFO

Fishers from Vanuabalavu with their catch. © Watisoni Lalavanua/WCS

Income Profile of Key Players



Processing sea cucumbers on Oneata island in Lau Province. © Watisoni Lalavanua/WCS

Table 17. Average income (and range in parentheses) earned by fisher processors on their last sale from sea cucumbers and from other sources of income. All figures have been rounded up to the nearest dollar. SD=Standard Deviation Fisher Processors

The majority of fishers who processed sea cucumbers (68.1%) stated that sea cucumbers were the only marine resource they sold, with almost no difference in responses between men and women with almost all of these fishers (93%) from Vanua Levu. Women processors earned on average \$178 (range of \$15-\$800) on their last sale, compared to men who earned \$8102 (range of \$19-\$96,170) (Table 17). This likely reflects a combination of women getting a slightly lower price for their product (Table 9), and differences in investments made in the number and volume of sea cucumbers collected and processed. Overall, most fishers indicated that their earnings on their last sale of semi-processed sea cucumbers was within the range of what they normally

earned (42.7%), and only some indicated it was more (23.6%) or less (33.6%) than previously earned. More than three quarters (75.1%) of fisher processors stated they were 'very satisfied' or 'mostly satisfied' with the income they were earning, while less than a quarter (23.9%) stated they were 'very unsatisfied' or 'mostly unsatisfied'.

Almost all fisher processors sold their sea cucumbers individually, with the exception of two communities in the districts of Nadi (Bua Province) and Wailevu West (Cakaudrove Province) who collected, processed and then sold their sea cucumbers together as a community following the opening of a well-managed *tabu* areas (periodic harvest closures). The profits from the tabu harvest went towards the community as a whole, rather than to individuals.

Only 3 of the fishers interviewed were wholly dependent on sea cucumbers for income, with the remaining 71 (or 95.9%) fishers gaining additional income from other livelihoods. Women processors earned on average \$140 (range of \$20-\$400) on their last (non-sea cucumber livelihood) sale, compared to men who earned \$1224 (range of \$15-\$20,000) (Table 17). Both men and women earned on average more on their last sale of processed sea cucumbers than their other livelihoods on both Vanua Levu and Viti Levu, confirming this is an important income earner for communities that engage in this fishery, but they also invested in other livelihoods to supplement their income.

Island	Sea cucu	Imbers					Other live	lihood	ls			
	Fema	le	Male		All		Femal	е	Male		All	
	Average	SD	Average	SD	Average	SD	Average	SD	Average	SD	Average	SD
Vanua Levu	179 (15-800)	193	7642 (19-96,170)	18,597	4727 (15-45,000)	14,903	140 (20-400)	146	1224 (15-20,000)	3897	827 (15-20,000)	3127
Viti Levu	143		14,081 (744-4000)	22,449	10,597 (143-40,000)	19,610			1755 (10-3500)	2468	1755 (10-3500)	2468
Overall	178 (15-800)	190	8102 (19-96,170)	18,653	5072 (15-96,170)	15,099	1340 (20-400)	146	1262 (10-20,000)	3783	870 (10-20,000)	3082

Sorting sea cucumbers

© Watisoni Lalavanua/WCS

into species.

Local Traders

All middlemen, agents and independent processors were men, with no women working in this part of the value chain (Table 18). Independent processors had operated their own businesses for 2-12 years and were based in Lekutu, Navakasiga and Wailevu West (Table 19). Middlemen were based in the villages of Tavarau in Ba (Viti Levu) and Bua village in Bua District (Vanua Levu). Local traders were hesitant to disclose how much they earned annually and so were instead asked what they earned from their last sale, and whether that reflected a normal, or a higher or lower than usual earning. Processors working as agents for exporter companies

Table 18. Gender composition (%) of fisher processors and local traders in the sea cucumber fishery.

Local traders	Vanua Levu		Viti Le	evu
	Female	Male	Female	Male
Processors (fishers)	45.3	54.7	100	
Middlemen (independent)		100		100
Processors (independent)	33.3	66.7		
Processors (agents)				100
Middlemen (agents)				100



earned the highest (\$50,000-\$96,170) on their last sale, with independent processors earning the least (\$50-\$3000).

In terms of satisfaction with their income; fisher processors and middlemen agents were satisfied with the income they were earning while 50% of independent middlemen and processor agents were dissatisfied (*Table 20*).

Table 20. Relative income satisfaction (in percentages) for local traders operating in the sea cucumber fishery.

Very satisfied	Mostly satisfied	Indifferent	Not satisfied	Very unsatisfied
61.1	37		1.9	
66.7	33.3			
25	16.7	8.3	50	
	50		50	
100				
	satisfied 61.1 66.7 25	satisfied satisfied 61.1 37 66.7 33.3 25 16.7 50	satisfied satisfied 61.1 37 66.7 33.3 25 16.7 8.3 50 50	satisfied satisfied satisfied 61.1 37 1.9 66.7 33.3

Table 19. Profile of local traders of sea cucumbers in Fiji. mo=month(s), yr=year(s). All figures have been rounded up to the nearest dollar and are in Fijian dollars.

Local Traders	Sea cucumber supplier	Active period (average, range)	No. of Em- ployees	Buyers	Income on last sale (FJD)	Average volume sold (last sale, kg)
Vanua Levu						
Middlemen (independent)	Self, local fishers, friends	4 yr	1-2	Flysha Seafoods, Gold Hold Seafood	1500-3000	20 (20-150)
Processors (independent)	Self, local fishers, friends, family	6.5 yr (2-12 yr)	2-15	Flysha Seafoods, Gold Hold Seafood	50-3000	104 (6-290)
Processors (agents)	Local fishers, friends, others	14.8 yr (8 mo–25 yr)	1-8	Flysha Seafoods , Gold Hold Seafood, Amigo Trading Co	400-45,000	679 (120 -2553)
Middlemen (agents)	Local fishers	10 yr	1	Gold Hold Seafood	50,000 -96,170	1030 (500-1030)
Viti Levu						
Middlemen (independent)	Local fishers, others	18 mo	1	Gold Hold Seafood, Amigo Trading Co., middlemen, agents, processors	750-1500	23
Middlemen (agents)	Local fishers	8 yr	2	Gold Hold Seafood	40,000	1.5

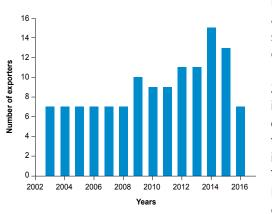
Income Profile of Key Players

Exporters

In 2015, there were 13 export companies in Fiji that traded in sea cucumbers, of which 7 were interviewed for this study (Table 21). Despite the increase in the number of exporters from 7 to 15 between 2008 to 2014 (Fig. 9), only 7 have remained active in the last 8 years. The majority of the exporters (60.0%) are based in the Central Division (Suva, Nausori, Nasinu, Wailada), while a smaller number of exporters are based in the Northern (Labasa) (13.3%) and Western divisions (Lautoka, Nadi) (26.7%). Those interviewed included exporters new to the business (4 years) and those who have been operating for a long period of time (up to 24 years).

About a third of the exporters were large-

Figure 9. Number of sea cucumber exporting companies in Fiji from 2003 to 2016. Source: Fiji Department of Fisheries



scale companies and the remaining two thirds were small-scale companies that trade in sea cucumbers opportunistically. Large-scale exporters usually have a main office and a few processing stations near their main harvesting areas (Table 21). Small-scale exporters have a main office and they usually purchase directly from fishers, middlemen and/or processors. For instance, Gold Hold Seafood Limited operates from Labasa but has multiple offices and processing stations in other parts of Fiji, while Jeff's Seafood Export & Import, which is a small-scale exporter, operates from Lautoka and mainly works with middlemen and/or fishers around the same fisheries division.

Based on information provided on the number of shipments made per year, and the quantity of sea cucumbers per shipment, annual export volumes were calculated to be in the order of 978.2-1405.7 tonnes (*Table 21*). This is at least 21-31 times higher than that recorded in Department of Fisheries 2015 export data (estimated at 44.8 tonnes), and 4.6 times higher than has been documented in recent years (*243 tonnes, Pakoa et al. 2013*). This suggests that export records may not be a true reflection of the quantity of sea cucumbers being exported from Fiji.

Name	Size of business	Employees	Supplier	Destination	Shipments per year	Quantity per shipment	Estimated export volume (tonne)
Gold Hold Seafood Ltd	Large-scale	>15	Local fishers, local processors, traders/ middleman	China, New Zealand	10-30	12-14 tonne	120-420
Flysha Seafoods Fiji Ltd	Large-scale	>15	Local fishers, local processors, traders/ middleman	China	7-8	120 tonne	840-960
His Hand Trading Co Ltd	Large-scale	7	Others	Australia, China, New Zealand, Taiwan, USA	8	700-800 kg	5.6-6.4
Best Seafoods	Small-scale	11	Local fishers, traders/middleman	Australia, China, New Zealand, USA	15	500 kg	7.5
Amigo Trading Co Ltd	Large-scale	6	Local fishers, local processors, traders/ middleman	No data provided	4-5	1-2 tonne	4-10
Sakai Export and Import	Small-scale	6	Local fishers	China, New Zealand, USA	3-4	300-400 kg	0.9-1.6
Jeff's Seafood Export and Import	Small-scale	3	Local fishers	China	1	200 kg	0.2



Sandfish sold at the Suva market. © Kelera Varawa/WCS

Local Market Sellers

The Suva market had seven sea cucumber sellers, the Lautoka market had one and none were found at the Labasa market at the time of the interviews. Sellers were between 27-57 years of age. Six of the seven Suva-based sellers were women selling sandfish and white teatfish they had caught largely on their own, and selling without assistance from other family members. At Lautoka market, the seller interviewed made \$100-200 per week from selling cooked sandfish and charged \$10/ plate, with each plate holding about 10 sandfish. Sellers at the Suva market made between \$10-350 per week (or on average \$135 per week) for white teatfish. Small white teatfish were being sold at \$10/plate, medium at \$50-250/plate and large at \$350/plate. Sea cucumbers were sold once per week on Saturday throughout the year, alongside other marine products collected through gleaning such as seaweed (e.g. *lumi*, *nama*), marine molluscs (e.g. *sici*) and occasionally marine crustaceans (e.g. mud crabs, lobsters). All sellers stated they were very or mostly satisfied with the prices they got from their sea cucumber sales.



Restaurants

Of the 25 restaurants visited in Vanua Levu and 41 restaurants visited in Viti Levu. only 5 served sea cucumber dishes. Of the 5, China Town Restaurant had been open for 17 years while the other four had been operating for 5-7 years. Despite the large number of sea cucumbers being collected in Vanua Levu, none were being sold in restaurants in Labasa and Savusavu at the time of the surveys. Sea cucumbers are purchased by the owner or the chef, either directly from local fishers or from local markets, in roughly equal proportion. The majority are satisfied with the product and only one owner stated he threw out 5% of his purchase. Their main concerns were the animals were too small, not cut properly, or had burn marks. Restaurants spent \$10/plate for medium sized sandfish, \$70-80/kg for medium sized white teatfish, and \$140-250/kg for large sized white teatfish. Sea cucumber dishes cost \$41-58, depending on the size of the dish. Only one of the five restaurants that sold sea cucumber dishes knew anything about the endangered status of sea cucumbers, or about the export ban on sandfish.

Sandfish sold per plate at Lautoka market. © Yashika Nand/WCS Traditional Fijian sandfish dishes. © Kelera Varawa/WCS

Product Spoilage and Wastage

Sea cucumbers that have been poorly handled or processed. © Ravinesh Ram

Table 22. Percentage spoilage of sea

cucumber reported

by exporters due to poor handling and

processing techniques.

The prices fetched for sea cucumbers vary greatly depending on the care taken during collecting and processing. Poor handling methods during collecting can result in the body of the animals having abrasions or disintegrating. Poor processing can result in a product that is bent, not fully dried, has a strong odour, or is covered in salt, which are traits not desired by overseas consumers. Spoilage affects the income and profit made by each of the players in the value chain.

Fishers held or stored sea cucumbers for periods of less than a day to one month. The majority of fishers stated they had no losses (75.5%), with just over a fifth (22.3%) stating they lost 1-10 animals/ trip due to inappropriate storage or dehydration in the sun. Only 2.2% of fishers interviewed lost >10 animals/ trip. One fisher reported a loss of 50 sea cucumbers on a single trip due to poor handling practices. Processors on the other hand stated they had no wastage of product.

Most spoilage (50%) occurs with low value species such as lollyfish and pinkfish, with fishers either under- or over-drying animals during the smoking process. Exporters stated that 0.5–2% of sea cucumbers bought from local fishers are damaged due to use of destructive harvesting methods, and 0.5% are cooked incorrectly further reducing the value of the final product (*Table 21*). Similarly problems are also noted for the high value black teatfish, where 5% of the received

Trade Name	Incorrect boiling	Undersized	Not dried properly	Over dried	Damage during collection
Black teatfish	5	3	1		2
Greenfish		0.5			5
Tigerfish			26	26	
Lollyfish			50	50	5
Pinkfish			50	50	5
White teatfish	0.5	0.5			0.5-2

individuals are incorrectly boiled due to lack of handling skills. These species were classed as undersized by the exporters, which suggest that adult stocks may be over harvested, are now severely depleted in Fiji and require urgent management action.

According to exporters, approximately 40% of brown sandfish, 0.4% of deepwater redfish, 28% of dragonfish, 5% of sandfish, flowerfish and prickly redfish, and 2% of snakefish, stonefish and surf redfish are damaged during collection and cannot be exported (Table 22). The VCA revealed that fishers with limited knowledge of processing steps were likely to use one processing technique for every single species, leading to loss in value of the product. For example, overseas consumers in Southeast Asia prefer white teatfish unsmoked. However, fishers in Fiji tend to smoke white teatfish to prevent spoilage because they lack access to salt. Exporters also stated that 3% of black teatfish were undersized, and were increasingly difficult to find suggesting this species is severely overharvested in Fiji. Exporters highlighted that 50% of low value species such as lollyfish and pinkfish were not dried properly or over-dried from excessive heat.

The VCA clearly shows there is a pressing need for fishers to receive training on processing techniques to minimise and where possible avoid spoilage or poor quality products. Poor quality products often result in exporters receiving the lower end price which in turn affects the price received by fishers. Overall only 20% women and 49% male have had some training in processing, mostly from exporters. Some training is being provided to select communities through an ACIAR project implemented by SCU, in collaboration with Partners in Community Development Fiji (PCDF) local NGO, to assess if training results in a better processed product and consequently fetches a better price for local communities.

Activities and Costs

There are various expenses or costs incurred by each of the different players in the sea cucumber fishery in Fiji, which are critical to understanding investments in the fisheries, as well as redundancies or inefficiencies in the value chain. The value chain mapping closely links these activities to the final product with every step corresponding to a set of costs.

Fishers

The costs associated with the harvesting of sea cucumbers across Viti Levu and Vanua Levu are shown in Table 23. Fishers incur costs such as the purchasing or renting of fishing gear (e.g. fins, masks, torches, UBA gear), renting boats to fishing grounds, processing, and traveling to markets (e.g. Labasa, Savusavu, Lautoka) to sell their products. A large number of fishers fully own and use their own equipment (62.5%), while others partially rent equipment (6.2%) or use traditional hand collection techniques that do not require equipment (15.5%). The remaining fishers rent UBA gear (12.9%) themselves or are provided UBA gear by export companies or commercial collectors (3%). Of the fishers that incurred rental costs, 40.2% stated that they make direct payments for gear rental, while 2.1% rented on credit. The remaining 57.7% provided no explanation of how they covered their rental cost. Some of the local traders and exporters provide fishing equipment, including UBA gear directly to local fishers in return for their catch.

Women fishing in front of Natokalau village in Kubulau District. ©Sangeeta Mangubhai/WCS



Vanua Levu fishers (that need to travel some distance to profitable fishing grounds) rent 19-32 foot boats that on average uses 2-5 gallons of fuel per boat (or 7.6-18.9 litres of fuel), and the rental cost is shared between 1-7 fishers. Fishers on Viti Levu rent 14-43 foot boats that use 2-6 gallons of fuel (or 7.6-22.7 litres of fuel) per boat, and the rental cost is shared between 5-6 fishers. Interestingly, some fishers do in-kind payment for boat rental such as giving a portion sea cucumbers collected to the boat owner. Fisher offloading sea cucumbers for processing. © Watisoni Lalavanua/WCS

Table 23. Ranges in purchase and rental costs incurred by local sea cucumber fishers. Average costs are shown in parentheses. All figures have been rounded up to the nearest Fijian dollar.

Cost items	Purchase cost	Rental cost
Buckets and drums	2-100 (30)	
Diving/snorkelling gear	5-400 (98)	5-800 (152)
Fishing gear	2-495 (191)	
Other gear (torch, gloves, knives)	2-200 (32)	
Fuel cost	28-250 (89)	
Boat rental/head		3-60 (17)
Boat rental/trip		5-200 (37)

Activities and Costs

Smoking house. © Watisoni Lalavanua/WCS



Cooking sea cucumbers. © Watisoni Lalavanua/WCS

Jet blast air dryer for effective sea cucumbers drying. © Watisoni Lalavanua/WCS





Local Traders

The costs local traders incurred in trading sea cucumbers across Viti Levu and Vanua Levu are shown in Table 24. For local traders their daily expenses include wages, transportation and rental for dive equipment, vehicle and boats. On a weekly basis, local traders purchased sea cucumbers and salt for processing. On a monthly basis money is spent on gear/ boat maintenance, water and electricity bills, and the maintenance and servicing of UBA. Yearly costs incurred include the equipment purchases. Across Viti Levu and Vanua Levu local trader's highest expenses are largely associated with the purchase of sea cucumbers.



Sea cucumbers on racks for drying. © Watisoni Lalavanua/WCS

Cost items	Daily	Weekly	Monthly	Yearly	Other
UBA				300-680	
Racks				12	5-3000
Sea cucumbers		600-25,000	19,000		
Wood					700
Salt		25-32	25		0.75-1000
Electricity and water			30-800		
Transport	100-300	80-200	150		
Food		200			
Rental (office)	300	100-300	150		
Maintenance/Servicing			1500		500-6000
Permits/ Licenses/ Traditional fishing ground fees					600-20,000
Other		20-400	400		20-19,000

Table 24. Costs incurred by local traders buying ana seller sea cucumbers in Fiji. All figures are in Fijian dollars.

Gutting sea

cucumber (left). © Watisoni Lalavanua/WCS

salted (right). © Yashika Nand/WCS

Sea cucumbers being





Exporters

The costs exporters incurred in trading sea cucumbers across Viti Levu and Vanua Levu are shown in Table 25. Annual expenses include business licenses, insurance (divers, medical), export permit, export taxes, and i-qoliqoli access fees, equipment maintenance and purchase of materials (e.g. salt). For exporters their monthly expenses include wages, export fees, transportation, equipment (e.g. UBA), consumables (e.g. fuel) and maintenance costs. expenses ranging from \$62,530–\$158,200 and annual expenses ranging from \$11,455–\$623,042, depending on the size of their company and operation. Purchasing sea cucumbers from the local fishers and middlmen are their largest expense (\$30,000–\$40,000/month) and also the purchasing of processing materials such as salt (\$80–\$3000/ month or \$240– \$190,000/year). In general the annual operational expenses for the exporters are at \$30,000–\$8,000,000 depending on the size of the company and the scale of its operation. Profits by exporters will be in excess of these operational expenses.

Export companies in Fiji have total monthly

Operational expenses	Expenses (month)	Expenses (year)
Business license		292
Divers insurance		4000
Divers wages	8000	
Electricity bill	200-8000	
Export permit		15-150
Export fee	30-4000	
Export taxes	-	2000
Firewood for processing	20-800	
Fisher food	8000	
Freight	6000-7000	
Gas for processing	70-10,000	
Insurance & health		1600-400,000
Traditional fishing ground fee		1000-8000
Kerosene	800	
Labour wages	300-32,000	
Machine maintenance		8000-10,000
Processing sea cucumber from fishers	30,000-40,000	
Building rent	3000-4000	
Salt for processing	80-3000	
UBA gear purchase/maintenance		600
Transport hire for sea cucumber pick up	20,000-200,000	
Boat fuel for harvesters	8800-100,000	
Water bill	30-1000	

Table 25. Monthly and annual costs incurred by exporters across Viti Levu and Vanua Levu. Some exporters provided averages, and other gave ranges. Figures are in Fijian dollars.

Supporting Services - boat owners

Villagers that owned boats with engines play an important support service to fishers engaged in the sea cucumber fishery in Fiji who are unable to afford a boat for themselves. All 8 of the boat owners interviewed were self-employed males that owned 23 foot boats with 15 or 40 hp engines that would carry on average between 3–8 fishers per trip. The number of trips per week varied from 1–6, with each boat doing between 4–24 trips per month, and spending anywhere between 2–5 hours at sea. Some boat owners operate on their own or sometimes hire a boat boy to assist them. Many stated they collected sea cucumbers opportunistically during the trips. On average a boat owner charged individual fishers between \$5–\$20 per person or \$70–\$80 per boat load of fishers. Some boat owners charge \$15 per gallon fuel and an additional \$10 if a boat boy was needed. Boat owners earn on average of \$100-\$500 per week. However, a large amount is spent per month on boat maintenance (\$112), fuel (\$113), and loan payments (\$265), and their profit ranges from \$55-\$264. Each boat owner is also required to spend annually \$22.82 to renew their boat licence. None of the boat owners interviewed had boat insurance.





Enforcement

Boats and bilibili

used by villagers

cucumbers.

for harvesting sea

© Sangeeta Mangubhai/WCS

At the time of the VCA, the Department of Fisheries did not have staff specifically tasked with enforcement, or specific enforcement programs targeting the sea cucumber fishery. The main tasks Fisheries are involved in, specific to the sea cucumber fishery were: (i) arranging for the sale of confiscated illegally harvested sea cucumbers; (ii) facilitating training on sea cucumber processing methods; (iii) data collection from exporters; (iv) licensing, (v) market surveys; and (vi) provision of ice to fishers.

Fisheries officers interviewed were from Labasa, Lekutu, Nabouwalu, and Savusavu and had worked for the Department of Fisheries for 6-10 years. The majority of officers interviewed were high ranking staff for the department, with a number of junior level staff working under them who were specifically assigned for enforcement activities. In Vanua Levu, between 2 to 7 officers are involved in enforcement activities who allocated 4-7 hours per week towards enforcement. The department spends between \$50-\$5000 annually on enforcement.

In contrast, officers from Lautoka and Suva fisheries stations had worked for the Department of Fisheries for 12-35 years, and had 12-23 officers involved in activities related to fisheries enforcement in Viti Levu which includes the sea cucumber fishery. These officers spend 1-3 hours on enforcement activities which costs the department on average \$5000-\$15,000 a year. Fuel was the biggest cost associated with enforcement.

Underwater Breathing Apparatus (UBA)

The effectiveness and productivity of the sea cucumber fishery is dependent on a number of external influences, including access to technology. Despite the ban on the use of UBA, the VCA found this gear type was being used across the provinces of Bua and Macuata, and district of Nailaga to access depths of greater than 35 m, which is beyond safety limits for no decompression diving. The use of UBA is only possible through applying for an exemption with the Ministry of Fisheries and Forests. Only two companies have exemptions for the use of UBA for harvesting sea cucumbers (Department of Fisheries, unpublished data).

Fishers were asked how many people they knew had had a UBA related injury, and how many UBA related deaths had occurred in their village. The greatest number of injuries and deaths were recorded in the provinces of Bua, Macuata and Ba (*Table 26*). The highest number of deaths was recorded in Bua Village where five males had died as a result of UBA diving for sea cucumbers.

Fishing for sea cucumbers using UBA.© Watisoni Lalavanua/WCS

Table 26. Average number of injuries and deaths relating to the use of UBA to collect sea cucumbers. Range in numbers are provided in parentheses.

Island	District	Number of injuries	Number of deaths
Vanua	Bua	5 (1-15)	2 (1-5)
Levu	Kubulau		
	Macuata	3 (4-5)	1 (1-2)
	Nadi		
	Solevu		
	Vuya		
	Wailevu East		
Viti Levu	Wailevu West		
	Nailaga	4 (3-7)	4 (3-5)
	Ra	1	
	Verata		

Fisher woman from Nasau village. © VCreative

CONCLUSIONS

Wild caught sea cucumbers are a high value export fishery, which has historically been unmanaged and threatened with over-exploitation in Fiji and throughout the wider Pacific (Pakoa et al. 2013). Prices are driven by Asian consumers who have specific species, size and quality preferences, which with the exception of exporters, is largely unknown to other players in the value chain. The increasing trend in the global market prices for sea cucumbers and the failure to aquaculture sea cucumbers species at a commercial level (Purcell et al. 2012), means that this fishery will rely on wild caught animals and will continue to crash, unless effective measures are put in place both nationally and globally to prevent this (Purcell et al. 2014b; Eriksson et al. 2015).

The fishery operates year round and the volume of product that moves along the value chain does not show a distinct seasonal pattern in Fiji. There was no indication to suggest for example, that higher volumes were taken, or higher prices received, in the months leading up to Chinese New Year. There is a wide variety in prices in the value chain, reflecting a range in the quality of semi- or fully-processed product, and no national standards for grades to guide the transfer of product along the value chain and ensure fair pricing. 10 17 20 27 10 17 20 20 20 10 17 20 20 10 17 20 20 10 17 20 20 10 17 20 20 10 17 20 20 10 17 20 20 10 17 20 20 10 17 20 20 20 20 10 17 20 20 20 10 10 10 10 10 10 10 10 10 10 10

Size of deepwater surf redfish found in a community tabu area in Kubulau District in Bua Province. © Stacy Jupiter/WCS

and limited choices for fishers and fisher processors. The fishery is a buyer-driven supply or value chain, where fishers (the 'producers') have few options for selling their raw or semi-processed product, and little bargaining power to negotiate prices. In contrast, exporters in Fiji hold the strongest power and influence along the value chain, capturing much of the value generated by the fishery. With formal and informal relationships with the fishers and fisher processors and unlimited access to fishing grounds, there is little incentive for exporters to invest in sustainable harvesting practices. One exporter stated that past efforts to work with communities to establish good management practices failed, as there was poor compliance with tabu areas, and no guarantee that the community would sell sea cucumbers to them, rather than their competitors.

Processed sea cucumbers. © Ravinesh Ram There are low barriers to entry in the fishery, other than the health of stocks, but there are both logistic limitations There are a number of challenges and constraints that are faced by different players in the sea cucumber fishery in Fiji.

Inequity in terms of the fair distribution

of the economic gains in the value chain amongst the different players. With the exception of a small number of villages, fishers operate individually rather than as a cooperative, making it difficult to exert the pressure (bargaining power) on local traders and exporters, and better control the prices received for sea cucumbers. Lack of national standards for grades of sea cucumbers means that fishers have insufficient knowledge to negotiate prices for semi-processed sea cucumbers, and therefore preferring to sell a raw product to minimise low return.

Power imbalances in participation

with local traders and exporters having many alternatives (i.e. many suppliers to choose from) compared to fishers (i.e. limited pool of people to sell to). Uncontrolled and unlimited access to fishing grounds gives local traders and exporters stronger bargaining power in the value chain, and little incentive to harvest sustainably.

Economic empowerment

of fishers is low, especially of women, due to inadequate information on market prices, limited time to sell a raw product before it spoils and lack of access to credit to make a larger investment in the fishery. This results in fishers and fisher processors, having the lowest bargaining power and smallest economic gain compared to other players in the value chain.

Lack of national standards

for the different forms and grades of sea cucumbers means there is nothing to guide the transactions along the value chain to ensure fair pricing for each of the players. There are large price differences within and between species and good and bad quality products in the value chain. There is also product wastage and inefficiencies, due to poor standards for the fishery.

Capacity to value add is low

in communities, and poor knowledge and skills in processing sea cucumbers means that most fishers are selling raw to avoid getting a low price for their efforts and cost investments. There are no government initiatives to improve processing knowledge and skills.

Limited access to marketrelated information

such as prices for raw, semi-processed and fully processed product, as well as the species, size and grade requirements, means fishers are ill-informed about the value of their product, and therefore again have to accept what price local traders and exporters are offering them. Local fishers are also unaware and therefore not benefitting from the increases in the global prices of sea cucumbers around Chinese New Year.

Gender inequalities

Greater disadvantages in the sea cucumber fishery including lack of information on the value of both the raw and processed product are faced by women who have less access to information. They have lower daily profit than men, because of poor access to pricing information, difficulties in accessing markets (e.g. mobility, security, tradition).

Technological limitations

mean most fishers have insufficient capital or no access to equipment (e.g. boats) processing materials (e.g. salt, racks, smokers) and storage, forcing them to sell a raw product with a short finite timeline (24 hours). Poor supporting infrastructure such as poor roads and transport services, especially in Vanua Levu also impacts their access to markets in Labasa, Savusavu and Nabouwalu.

Poor data collection

means species and volumes of product being exported are grossly under-reported, with potential 21-31 fold differences recorded in 2015. This can lead to gross under-estimation of how over-exploited the fishery is and failure in putting management actions in place before stocks crash. Export data needs to be cross checked with customs data to address any discrepancies.

Enforcement of laws

such as size limits, requirements for commercial licenses and the ban on the use of UBA are challenging for the enforcement agencies because the fishery has an 'hour glass model'. There are a lot of fishers dispersed over a wide area, with many fishers harvesting outside their own traditional fishing grounds.

RECOMMENDATIONS

Sea cucumber monitoring

© Margaret Fox/WCS

The Department of Fisheries has drafted a national management plan for the sustainable management of the wild caught sea cucumber fishery in Fiji, in consultation with industry, non-government organisations and other interested partners. At the time of this report, the management plan was being reviewed by the Solicitor General's office. The following recommendations are made, based on the results of the value chain analysis.

Sea cucumber management plan

Poor management of sea cucumber stocks means that most fishing grounds do not have sufficient densities to sustain harvesting levels or reproduce to maintain the fishery. The National Sea Cucumber Management Plan should be passed by Cabinet and implemented immediately, with adequate control and enforcement measures in place to ensure there recovery of depleted stocks.

Banning use of UBA

The use of UBA has resulted in the depletion of sea cucumber populations to greater depths, and with it increasing diving-related accidents and deaths. Most divers interviewed were not certified and did not know safe diving depths and practices, with high social costs to local communities. UBA should be banned, and exemptions should be stopped to both protect stocks of sea cucumbers and human life. When UBA is prohibited, there is a natural sanctuary for sea cucumbers below the depth possible for free diving. The sanctuary allows re-population of overfished areas.

Transparency in grading prices

The establishment of industry grades and standards in Fiji is critical to guide transactions along the value chain, and to ensure fishers and processors receive a fair price for their product. This will remove the standards being set solely by exporters and ensure greater transparency for the fishery.

Limiting the number of exporters

The number of licenses issued should be limited to reduce the pressure on the resource. Areas allowed for harvesting should be specified on licenses to encourage sustainable harvesting, and prevent serial depletion.

Process upgrading

The biggest opportunity to upgrade the value chain is to improve the quality of the processing of sea cucumbers, especially at the community level. This requires training on processing techniques, as well as systems to be put in place to enable them to access materials such as rock salt. A semi- or full-processed product would allow fishers to hold onto their product as they negotiated a good price, without the fear of spoilage, and raising the quality of products from Fiji.

Communal harvesting

Although there were only a small number of examples, there was evidence to suggest that communities that had well-enforced *tabu* areas, and that sold sea cucumbers as a community (rather than as individual fishers), received a greater price for their product. Communities could also potentially negotiate prices with exporters before the harvest to ensure receiving the best price for their sea cucumbers while minimising spoilage.

Enforcement

Given the hour glass model of the fishery, enforcement efforts are more cost effective when focused at the export level. Stronger controls over what species, sizes and volumes leave Fiji, would have a quick 'trickledown effect' throughout the value chain. Fisheries officers in the export division should coordinate with customs on both enforcement and data collection to accurately record export volumes of sea cucumbers from Fiji. Data collected should be used to inform number of permitted licenses and adaptive management of the fishery.

REFERENCES

Adams T (1992) Resource aspects of the Fiji bêche-de-mer industry. SPC Beche-de-Mer Information Bulletin. 4: 13-16

Anderson SC, Flemming JM, Watson R, Lotze HK (2011) Serial exploitation of global sea cucumber fisheries. Fish and Fisheries. 12:317–39

Bordbar, S., Anwar, F., & Saari, N. (2011). High-Value Components and Bioactives from Sea Cucumbers for Functional Foods-A Review. Marine Drugs. 9: 1761-1805

Brown EO, Perez ML, Garces LR, Ragaza RJ, Bassig RA, Zaragoza EC (2010) Value chain analysis for sea cucumber in the Philippines. Studies & Reviews 2120. The WorldFish Center, Penang Malaysia, 44 pp.

Carleton C, Hambrey J, Govan H, Medley P (2012) Effective management of sea cucumber fisheries and beche-de-mer trade in Melanesia: bringing the industry under rational control. Report for Secretariat of the Pacific Community. Working Paper 7. Xx pp

Fukunaga T, Matsumoto M, Murakami T, Hatae K (2004) Effects of soaking conditions on the texture of dried sea cucumber. Fisheries Science. 70: 319-325

Jupiter SD, Saladrau W, Vave R (2013) Assessment of sea cucumber fisheries through targeted surveys of Lau Province, Fiji. Wildlife Conservation Society/University of the South Pacific/ Fiji Department of Fisheries/Khaled bin Sultan Living Oceans Foundation, Suva, Fiji, 22 pp

Jupiter SD, Cohen PJ, Weeks R, Tawake A, Govan H (2014) Locally-managed marine areas: multiple objectives and diverse strategies. Pacific Conservation Biology, 20(2): 165-179

Kaplinsky R, Morris M (2000) A handbook for value chain research. Report for IDRC. 113 pp.

Eriksson H, Osterblom H, Crona B, Troell M, Andrew N, Wilen J, Folke C (2015) Contagious exploitation of marine resources. Frontiers in Ecology and Environment. 13(8): 435-440

Pakoa K, Saladrau W, Lalavanua W, Valotu D, Tuinasavusavu I, Sharp M, Bertram I (2013) The status of sea cucumber resources and fisheries management in Fiji. Secretariat of the Pacific Community, Noumea. 62 pp.

Preston, GL, Vakamoce V, Lokani P, Viala F (1988) Bêche-de-mer exploitation in Fiji. Report to chief Fisheries Officer. Mimeo, Pag. Var.

Purcell SW, Hair CA, Mills DJ (2012) Sea cucumber culture, farming and sea ranching in the tropics: progress, problems and opportunities. Aquaculture: 368-369:68-81

Purcell SW (2014) Processing sea cucumbers into bêche-de-mer: A manual for Pacific Island fishers. Southern Cross University, Lismore, and the Secretariat of the Pacific Community, Noumea. 44 pp. Purcell SW, Mercier A, Conand C, Hamel J-F, Toral-Ganda MV, Lovatelli, Uthicke S (2013) Sea cucumber fisheries: global analysis of stocks, management measures and drivers of overfishing. Fish and Fisheries. 14: 34–59.

Purcell SW, Polidoro BA, Hamel J-F, Gamboa RU, Merciet A (2014a) The cost of being valuable: predictors of extinction risk in marine invertebrates exploited as luxury seafood. Proceedings of the Royal Society B. 281: 20133296

Purcell SW, Lovatelli A, Pakoa K (2014b) Constraints and solutions for managing Pacific Islans sea cucumber fisheries with an ecosystem approach. Marine Policy. 45:240-250

Ram R (2008) Impacts of harvest and post-harvest processing methods on quality and value of bêche-de-mer in Fiji Islands. Masters thesis, University of the South Pacific, Suva. 210 pp.

Ram R, Chand RV, Southgate PC (2015) Effects of processing methods on the value of bêche-de-mer from the Fiji Islands. Journal of Marine Science Research and Development. 4(3): 1-7

Ram R, Chand RV, Southgate PC (2016) An overview of the sea cucumber fishery management in the Fiji Islands. Journal of Fish and Aquatic Science. 11: 191-205

Saito M, Kunisaki N, Urano N, Kimura S (2002) Collagen as the major edible component of sea cucumber (Stichopus japonicus). Journal of Food Science. 67(4): 1319-1322

Schneider K, Silverman J, Woolsey E, Eriksson H, Byrne M, Caldeira K (2011) Potential influence of aspidochirotid sea cucumbers on coral reef CaCO3 budget: a case study at One Tree Reef. Journal of Geophysical Research. 116: G04032

SPC (2014) Assessing tropical marine invertebrates: a manual for Pacific Island Resource Managers. Pakoa K, Friedman KJ, Moore B, Tardy E, Bertram Ian (eds.) Secretariat of the Pacific Community, Noumea

Toral-Granda V, Lovatelli A, Vasconcellos M (2008) Sea cucumbers: a global review of fisheries and trade: Food and Agriculture Organization of the United Nations.

Uthicke S (1999) Sediment bioturbation and impact of feeding activity of Holothuria (Halodeima) atra and Stichopus chloronotus, two sediment feeding holothurians, at Lizard Island, Great Barrier Reef. Bulletin of Marine Science. 64: 129–141

Uthicke S (2001) Interactions between sediment-feeders and microalgae on coral reefs: grazing losses versus production enhancement. Marine Ecology Progress Series. 210: 125–138

Zhong, M., Chen, T., Hu, C., & Ren, C. (2015). Isolation and Characterization of Collagen from the Body Wall of Sea Cucumber Stichopus monotuberculatus. Journal of Food Science. 80(4): C671-C679

LIST OF TABLES

Table 1. The provinces, districts and villages where sea cucumber fishers were interviewed on the islands of Viti Levu and Vanua Levu.

Table 2. Trade, Fijian and scientific names for sea cucumberspecies collected in Fiji for export, and their considered valuein the trade. IUCN Red List of Threatened Species: Endangeredwith Extinction (**), Vulnerable to Extinction (*)10

Table 3. Consumption of sea cucumbers by local fishers in Fiji. Numbers represent relative percentages.

 Table 4. The volume and number of sea cucumbers collected

 by fishers on their last trip. SD=Standard Deviation. All figures

 have been rounded up to the nearest kg or number.

 15

Table 5. Perceptions of local fishers on the state of sea cucumber stocks. Numbers represent relative percentages.

Table 6. Shows where fishers who do processing get their sea cucumbers from, and whom they process with. Numbers are relative percentages.

Table 7. The different levels of processing done by local traders at different sites.

Table 8. Descriptions of sea cucumber processing techniques used for different species by local traders in Fiji. d=day(s), w=week(s)

Table 9. Differences in the averages prices received for sea cucumber species by fisher men versus fisher women, with those receiving the higher price highlighted in bold.

Table 10. Sea cucumber species and the range in prices (and
average price) received per piece in raw form by fishers and
local traders. Only the species for which data were provided
are shown. All figures are in Fijian dollars rounded up to the
nearest dollar.24

Table 11. Sea cucumber species and the range in prices (and average price) received per kilogram, by different players when they sell their product in different forms. Grades A to C represent a semi/fully processed product. All figures are in Fijian dollars and are ordered from the highest to lowest prices fetched by exporters. *Asterisks indicate prices may be incorrect or reflect different sizes that that are being sold within the grade. 25

Table 12. Range in exporter purchase prices as value is added to sea cucumbers. Averages are in parentheses, rounded up to the nearest Fijian dollar.

Table 13. Percentage price gain as different sea cucumbers species are sold from fishers to local traders (in kg), fishers to exporters, and local traders to exporters. All figures are in Fijian dollars.

Table 14. Fisher income made on the last sale of sea c ucumbers and from other (non-sea cucumber) livelihoods.

9 The higher income earner is highlighted in bold. Numbers are rounded up the nearest Fijian dollar. SD=Standard Deviation. 28

Table 15. Main livelihood of fishers (%) in Vanua Levu and Viti Levu, broken down by gender. Note that these figures only cover fishers within communities that actively engage in the sea cucumber fishery, who were targeted for this study. 28

14 Table 16. Profile of sea cucumber fishers in Fiji. Average income is rounded up the nearest dollar, with the range provided in parentheses. d=day(s), w=week(s), mo=month(s), yr=year(s) 29

Table 17. Average income (and range in parentheses) earned
by fisher processors on their last sale from sea cucumbers
and from other sources of income. All figures have been
rounded up to the nearest dollar. SD=Standard Deviation30Table 18. Gender composition (%) of fisher proces-sors and
local traders in the sea cucumber fishery.31

- Table 19. Profile of local traders of sea cucumbers in Fiji. 19 mo=month(s), yr=year(s). All figures have been rounded
- up to the nearest dollar and are in Fijian dollars. 31
- Table 20. Relative income satisfaction (in percentages) for20local traders operating in the sea cucumber fishery.31

32

.37

39

Table 21. Profile of sea cucumber exporters in Fiji.

23 Table 22. Percentage spoilage of sea cucumber reported by exporters due to poor handling and processing techniques. 34

Table 23. Ranges in purchase and rental costs incurred bylocal sea cucumber fishers. Average costs are shown inparentheses. All figures have been rounded up to the nearestFijian dollar.35

Table 24. Costs incurred by local traders buying and sellersea cucumbers in Fiji. All figures are in Fijian dollars.36

Table 25. Monthly and annual costs incurred by exporters across Viti Levu and Vanua Levu. Some exporters provided averages, and other gave ranges. Add "All figures are in Fijian dollars.

Table 26. Average number of injuries and deaths relating to the use of UBA to collect sea cucumbers. Range in numbers are provided in parentheses.

26

26

16

18

LIST OF FIGURES

Figure 1. Mapping out the sea cucumber fishery using expert knowledge from the Department of Fisheries, Wildl Conservation Society and James Cook University. Top blue shaded boxes are external factors that might affect the va chain. Bottom blue shaded boxes are other supporting set that might benefit from the Fiji sea cucumber fishery.	e lue
Figure 2. Location of villages in Fiji where sea cucumber fishers were interviewed.	8
Figure 3. The value chain of wild caught sea cucumbers a they pass through different players and are transformed from raw form to a fully-processed product.	s 11
Figure 4. Value chain mapping of activities for the wild caught sea cucumber fishery in Fiji.	12
Figure 5. Target countries for sea cucumbers exported from Fiji. Numbers represent relative percentages.	13
Figure 6. General steps for processing sea cucumbers in Fiji. Source: adapted from Purcell (2014)	17
Figure 7. Domestic purchase of sea cucumbers by exporters in Fiji.	21
Figure 8. Different processing methods used by exporters for different species of sea cucumbers harvested in Fiji.	22
Figure 9. Number of sea cucumber exporting companies in Fiji from 2003 to 2016. Source: Fiji Department of Fisheries	32

QUESTIONNAIRE SEA CUCUMBER / BECHE-DE-MER TRADE IN FIJI

Goal To undertake a value chain analysis (VCA) of the sea cucumber/ beche-de-mer fishery in Bua Province and parts of Cakaudrove Province, to understand the relationships and linkages between buyers, processors, sellers (and other service providers/market actors), to identify opportunities and constraints to industry growth and competitiveness in Fiji.

Introduction to respondents (please tick boxes to confirm completion)

- □ Introduce yourself/the team and give background on project (see information sheet provided).
- □ Explain the survey can take up to 30-60 minutes, depending on their level of engagement with the sea cucumber fishery, and that all information will be kept confidential and only aggregate information will be used in publications.
- Explain how they will receive feedback: a report, presentation on subsequent visits, or at a proposed Northern Division Fisheries Forum.
- □ Give the respondent the relevant contact information in case they have any further questions or concerns.

Respondent information

Name	
Gender (Male/Female)	
Age	
Location:	
Time Started	
Time Finished	

Tell respondents

Throughout the survey "sea cucumber" refers to the live animal and "beche-de-mer" to refer to the processed, fresh or dried, product made from the sea cucumber. If there are any other terms that you do not understand at any point in the survey, please ask for an explanation of the term used.

What activity are respondents engaging in?

Ask respondents the questions below. Then go to the corresponding section(s) for follow-up questionnaires for each YES response.

SURVEY	Questions	Yes/No
Q1	Do you collect sea cucumbers from the sea?	
Q2	Do you process sea cucumbers?	
Q3	Do you transport fishers to sea to collect sea cucumbers?	
Q4	Do you transport sea cucumbers or beche-de-mer to buyers/exporters?	
Q5	Do you export beche-de-mer?	
Q6	Do you provide supporting services to the sea cucumber/beche-de-mer industry/ trade? (not listed above)?	
Q7	Do you provide monitoring/law enforcement/resource management/verification services for the Fiji Department of Fisheries?	
Q8	Do you sell sea cucumbers or beche-de-mer at local markets?	
Q9	Do you serve sea cucumbers or beche-de-mer in a restaurant?	

QUESTIONNAIRE 1 Sea Cumber Collection / Harvesting from the Wild WCS Survey Number...... Date of Interview Interviewer's Name..... Type and Location of Fishing 1.1 Are sea cucumbers the only marine resource you sell? □ Yes, only sea cucumbers □ No, sell other fish/marine resources too 1.2 Which districts do you collect sea cucumbers from? 🗆 Bua 🗌 Dama 🗆 Kubulau 🗆 Lekutu 🗆 Nadi □ West 🗌 Navakasiga 🗌 Vuya 🗆 Wainunu 🗆 Wailevu 🗆 Wailevu East □ Other: Which village iqoliqoli / ikanakana areas do you collect from? 1.3 *How did vou collect sea cucumbers? (tick all that apply)*

1.4	How did you collect sea cucumbers? (tick all that apply) Breath-hold diving SCUBA (with tank Hookah diving (with compressor) Use of lead bomb	,	□ Collecting by hand (in sh □ Other:	allow)
1.5	Do you rent the equipment or own your equipment?	□ Rent only	🗆 Own equipment	🗆 Both
1.6	If you rent equipment, do you pay directly or on credit?	Pay directly	🗆 On credit	🗆 Both

1.7 What equipment did you use to collect sea cucumbers and what is the price of that equipment? (This question applies to bought and/or rented equipment, which are in separate columns. We are trying to understand the financial investments fishers make in the fishery)

Equipment bought	Cost (FJ\$)		Equipment rented	Cost (FJ\$)
Knife				
Spear				
Buckets				
Snorkeling mask				
Flippers/Fins				
Torch				
Batteries				
		1		
		1		

1.8		store the sea cu boxes (mixed Sacks	with other fish	<i>harvest? (tick d</i>) allon cut drums	🗆 Sty	vrofoam boxes her	(only sea cucumbers within)
1.9	<i>What time of</i> Early morr	,, ,	<i>you harvest sed</i> prning	dday 🗌 Afte	tick all that app ernoon	oly) □ Evening	□ Night time
Fishi	ng Effort a	nd Costs					
1.10		tt sea cucumbe nom? (tick all th ☐ Father ☐ Sister		? Other fam Buyer	Yes 🗌 No ily member 🗌 Other	□ Wife	
1.11	Over the past $\Box < 1$	t year, how ma □ 1	ny hours per do $\Box 2$	ay (on average) □ 3	do you spend	collecting sea c □ 5	cucumbers? □ >5
1.12	Over the past \Box 1	t year, how ma □ 2	ny days per we □ 3	ek (on average □ 4) do you spend □ 5	<i>collecting sea</i> □ 6	cucumbers?
1.13	□ Jan □ Jul	ns do you collec □ Feb □ Aug ese months?	□ Mar □ Sept	rs?	□ May □ Nov	□ Jun □ Dec	

	QUESTIONNAIRE 1 - Sea Cumber Collection / Harvesting from the Wild
1.14	On your fishing trips, how many hours do you spend traveling to and from the fishing sites (i.e. not including the fishing time)? If respondent answers in half hours, add tick the right box, and add ½ after the number. < 1 $ 1 $ $ 2 $ $ 3 $ $ 4 $ $ 5 $ $ >5$
1.15	How do you get to your sea cucumber fishing area? (tick all that apply) Foot Swim Bilibili / Raft Boat (no engine) Boat (with engine)
1.16	<i>Do you own a boat</i> ?
1.17	What is the size of the boat you own? feet engine size
1.18	How much fuel do you use on the last trip to collect sea cucumbers? Gallons Cost How many other people (not including you) shared the fuel cost? people
1.19	What is the size of the boat you normally rent? feet engine size
1.20	How much does the boat rental cost? a) per head b) per boat trip c) Nothing
1.21	Who do you rent a boat from? (get name and location) Use information from Q1.19 to interview people that hire out their boats to sea cucumber fishers – see QUESTIONNAIRE 3
1.22	Do you camp away from the village when harvesting sea cucumbers?
1.23 1.23	Do you do any processing while you are away from the village harvesting sea cucumbers? Do you do any processing while you are away from the village harvesting sea cucumbers?
	□ No □ Yes (Respondent will need to complete QUESTIONNAIRE 2)
Sea	□ No □ Yes (Respondent will need to complete QUESTIONNAIRE 2)
Sea 1.24	
	Cucumber Catch During your last trip to collect sea cucumbers, how many did you actually collect? (Please get respondents to provide numbers or weights. They can give both if they want.) Number of sea cucumbers:
1.24	Cucumber Catch During your last trip to collect sea cucumbers, how many did you actually collect? (Please get respondents to provide numbers or weights. They can give both if they want.) Number of sea cucumbers: Number of kg If kg weight is provided, is this "gutted weight"?
1.24 1.25	Cucumber Catch During your last trip to collect sea cucumbers, how many did you actually collect? (Please get respondents to provide numbers or weights. They can give both if they want.) Number of sea cucumbers: Number of kg Number of kg If kg weight is provided, is this "gutted weight"? Yes No, it is less No, it is more Do you consume sea cucumbers as part of your diet? Often
1.24 1.25 1.26	Cucumber Catch During your last trip to collect sea cucumbers, how many did you actually collect? (Please get respondents to provide numbers or weights. They can give both if they want.) Number of sea cucumbers: Number of kg If kg weight is provided, is this "gutted weight"? Yes Is this typical of your normal catch? Yes No, it is less No, it is more Do you consume sea cucumbers as part of your diet? Often Sometimes Rarely Never List the species you consume: What do you do with the sea cucumbers you do not consume? (tick all that apply) Process them yourself immediately (Respondent will also need to complete QUESTIONNAIRE 2) Sell them raw (unprocessed) to buyers (Go to Q. 1.29) Store them (e.g. in a freezer) for processors or buyers (Go to Q1.28)
1.24 1.25 1.26 1.27	Cucumber Catch During your last trip to collect sea cucumbers, how many did you actually collect? (Please get respondents to provide numbers or weights. They can give both if they want.) Number of sea cucumbers: Number of kg Is this typical of your normal catch? Yes No, it is less No, it is more Do you consume sea cucumbers as part of your diet? Often Sometimes Is the species you consume: What do you do with the sea cucumbers you do not consume? (tick all that apply) Process them yourself immediately (Respondent will also need to complete QUESTIONNAIRE 2) Sell them raw (unprocessed) to buyers (Go to Q. 1.29) Store them (e.g. in a freezer) for processors or buyers (Go to Q1.28) Other If you store sea cucumbers for processors or for collectors, how many days, weeks or months to you hold onto them? Write actual numbers (don't just tick).

1.31 Are there buyers/middlemen you sell your fresh sea cucumbers to? If the person does not work for a company, write "individual" to mean the person operates on his own.

Name of buyers	Company name	Role (buyer/trader, transporter, etc.)	Where are they based?

1.32 Where do you collect from and what price do you receive for raw (unprocessed) sea cucumbers?

Spoilage refers to sea cucumbers that go bad or of poor quality, and therefore cannot be sold. Frequency refers to how often fishers are seeing different species of sea cucumbers, as defined in the table below

1 = seldom	meaning one or two sea cucumbers (individual animals) caught per week or less
2 = sometimes	meaning they catch a few (3-6) of that species each week, or at least one or two each trip
3 = often	meaning they catch many each week, and probably a number of them on an average trip

	Fijian names	Trade names (species)	Depth S:0-10m D:>10	Frequency (1, 2, 3)	Price – wet weight (\$/ kg)	Price per piece (\$)	Spoilage (pieces)
1	Sucuwalu	White teatfish (<i>H. fuscogilva</i>)					
2	Loaloa	Black teatfish (<i>H. whitmaei</i>)					
3	Sucudrau	Prickly redfish (T. ananas)					
4	Dri vatu	Stonefish (A. lecanora)					
5	Tarasea	Deepwater red fish (A. echinites)					
6	Dri, Driloa	Hairy blackfish (A. miliaris)					
7	Dri ni cakau	Deepwater blackfish (A. palauensis)					
8	Vula ni cakau	Surf red fish (A. mauritiana)					
9	Tina-ni-dairo, Dairo ni toba	Elephant trunkfish (<i>H. fuscopunctata</i>)					
10	Vulu wadrawadra	Leopardfish /tigerfish (B. argus)					
11	Vula	Brown sandfish (B. vitiensis)					
12	Laulevu	Curryfish (S. hermanni)					
13	Dri-votovoto, Barasi	Greenfish (<i>S. chloronotus</i>)					
14	Basi	Amberfish (<i>T. anax</i>)					
15	Mundra	Chalk fish (<i>B. marmorata</i>)					
16	Yarabale	Snakefish (H. coluber)					
17	Dairo, Curuki	Sandfish (<i>H. scabra</i>)					
18	Loliloli	Lolly fish (H. atra)					
19	Loli piqi	Pinkfish (<i>H. edulis</i>)					
20	Dairo kula	Golden sandfish (<i>H. lessoni</i>)					
21	Katapila	Dragonfish (S. horrens)					
22	Senikau	Flowerfish (<i>P. graeffei</i>)					

	QUESTIONNAIRE I - Sea Cumber Collection / Harvesting from the Wila
1.33	How much did you earn from your last sale of sea cucumbers? FJ\$
1.34	When was your last sale? (answer one only) a) weeks ago b) months ago
1.35	What your earnings from your last sale normally what you earn? □ Yes, normal □ No, more □ Yes, normal □ No, more
1.36	Do you have any other source of income?
1.37	Can you rank which sources of income you get most of your money from and which you get less money from? '1' is most important. (Please do not tick boxes) Agriculture Fishing other resources Salary Government support Small artisanal business Money from family members in Fiji Fishing sea cucumbers Money from family members overseas Other
1.38	How much would you earn in the last two weeks from other income sources? FJ\$ (make sure respondents do not include the money they got for sea cucumbers)
1.39	If you could no longer collect sea cucumbers which source of income above do you think would become most important?AgricultureFishing other resourcesSalaryGovernment supportSmall artisanal businessMoney from family members in FijiFishing sea cucumbersMoney from family members overseasOther
1.40	Are you satisfied with the income you get from sea cucumber fishing and processing?
1.41	How many people have been injured from diving to collect sea cucumbers? people
1.42	How many people have died from diving to collect sea cucumbers? people
Loca	l Management
1.43	How many years ago did you first start fishing sea cucumbers?years
1.44	What do you think about the status of sea cucumber stocks in your fishing area? (Note declining badly means they can still get sea cucumbers but it is hard. Depleted means there are almost no sea cucumbers left to collect).
	□ Increasing greatly □ Increasing Stable □ Declining badly □ Depleted
	If declining or depleted, why do you think so? Stocks declining as a natural change Too much sea cucumbers taken by fishers Other
1.45	What management measures are in place to manage your sea cucumber populations? Tabu areas Gear restrictions Size limits Catch limits quotas) None Other
1.46	Who gave you information on which species of sea cucumber to collect? (tick all that apply) Fisheries Department Exporter Processors Family members NGOs Others



QUESTIONNAIRE 2 Sea Cucumber Processors

Survey Number...... Date of Interview Interviewer's Name.....

General Questions

2.1 Where did you get your sea cucumbers to process? □ Collected by self □ Collected by family □ Collected by local fishers □ From a trader (seller)

□ Collected by friends in the village □ Other

2.2 Who do you process your sea cucumbers with?

□ Self	□ Father	🗆 Brother	\Box Other family member
🗆 Wife	🗆 Mother	🗆 Sister	🗆 Friend
Husband	🗆 Buyer	🗆 Other	

2.3 What methods do you use for processing sea cucumbers? (please tick all that apply) Note for total time spent, some species take days (d), others weeks (w). Please indicate which it is.

	Fijian names	Trade names (Species)	1st Boil	Gut	Salted	2nd Boil	Dry in sun/ smoke	3rd boil	Time spent? (d, w)
1	Sucuwalu	White teatfish (H. fuscogilva)							
2	Loaloa	Black teatfish (H. whitmaei)							
3	Sucudrau	Prickly redfish (T. ananas)							
4	Dri vatu	Stonefish (<i>A. lecanora</i>)							
5	Tarasea	Deepwater red fish (A. echinites)							
6	Dri, Driloa	Hairy blackfish (A. miliaris)							
7	Dri ni cakau	Deepwater blackfish (A. palauensis)							
8	Vula ni cakau	Surf red fish (A. mauritiana)							
9	Tina-ni-dairo, Dairo ni toba	Elephant trunkfish (<i>H. fuscopunctata</i>)							
10	Vulu wadrawadra	Leopardfish /tigerfish (B. argus)							
11	Vula	Brown sandfish (B. vitiensis)							
12	Laulevu	Curryfish (S. hermanni)							
13	Dri-votovoto, Barasi	Greenfish (S. chloronotus)							
14	Basi, 4 Corner	Amberfish (T. anax)							
15	Mundra	Chalk fish (B. marmorata)							
16	Yarabale	Snakefish (<i>H. coluber</i>)							
17	Dairo, Curuki	Sandfish (<i>H. scabra</i>)							
18	Loliloli	Lolly fish (<i>H. atra</i>)							
19	Loli piqi	Pinkfish (<i>H. edulis</i>)							
20	Dairo kula	Golden sandfish (<i>H. lessoni</i>)							
21	Katapila	Dragonfish (S. horrens)							
22	Senikau	Flowerfish (<i>P. graeffei</i>)							
				_					

2.4 Would you mind telling us how much money you receive for the sea cucumbers you sell?

- Remind respondents we will keep their answers confidential, and are only using aggregate data, not individual responses).
- ▶ Make sure "product form" is completed, so we know if they are talking about dry or wet weight.
- ▶ * Note, Grade D this generally only applies to Sucuwalu, White teatfish.
- ▶ For Size, use the sheet provided for S=Small, M=Medium, L=Large, VL=Very Large

Fijian names	Trade names (Species)		Price (F\$)			Unit (Kg or Piece)	Size (S, M, L, VL)
		Grade A	Grade B	Grade C	Grade D*		
Sucuwalu	White teatfish (<i>H. fuscogilva</i>)						
Loaloa	Black teatfish (H. whitmaei)						
Sucudrau	Prickly redfish (T. ananas)						
Dri vatu	Stonefish (A. lecanora)						
Tarasea	Deepwater red fish (A. echinites)						
Dri, Driloa	Hairy blackfish (A. miliaris)						
Dri ni cakau	Deepwater blackfish (A. palauensis)						
Vula ni cakau	Surf red fish (A. mauritiana)						
Tina-ni-dairo, Dairo ni toba	Elephant trunkfish (<i>H. fuscopunctata</i>)						
Vulu wadrawadra	Leopardfish / tigerfish (B. argus)						
Vula	Brown sandfish (<i>B. vitiensis</i>)						
Laulevu	Curryfish (S. hermanni)						
Dri-votovoto, Barasi	Greenfish (S. chloronotus)						
Basi, 4 Corner	Amberfish (<i>T. anax</i>)						
Mundra	Chalk fish (B. marmorata)						
Yarabale	Snakefish (<i>H. coluber</i>)						
Dairo, Curuki	Sandfish (<i>H. scabra</i>)						
Loliloli	Lolly fish (H. atra)						
Loli piqi	Pinkfish (<i>H. edulis</i>)						
Dairo kula	Golden sandfish (H. lessoni)						
Katapila	Dragonfish (S. horrens)						
Senikau	Flowerfish (<i>P. graeffei</i>)						
			-				

2.5 Did someone train you to process (gut, boil, salt, dry) sea cucumbers?

No training receivedFisheries Officer

□ Exporter

□ Family members □ Other fishers in village

Town Processor

□ Buyers □ NGOs

2.6 Do you employ anyone to help you process sea cucumbers? □ Yes □ No If yes, please list the people who help you, and how much you pay them (if relevant)?

Job type	Number of people	Wages/hour (FJ\$)

2.7 When processing sea cucumbers what fuel and equipment do you use and what are the costs for you to do processing? (examples provided to start respondents off)

Fuel Items	Cost	Equipment Items	Cost:
Kerosene		Racks	
Bottled gas		Salt	
Wood			

2.8 Do you sell directly to any export companies? (tick all that apply) Gold Hold 🗆 Flysha □ Seafoods □ Amigo Trading □ Tuvu Seafoods

□ Best Seafoods □ Other exporters.....

□ His Hand Trading

□ Star Dragon

Are there buyers/middleme you sell your processed sea cucumbers to? If the person does not work for a company, write 2.9 "individual" to mean the person operates on his own,

Name	Company name	Role	Where are they based?

2.10 Do you have any difficulty selling beche-de-mer (not price elated)? □ Yes □ No

If Yes, please indicate the reasons.

□ Poor quality of product □ Limited buyers □ Transport problems □ Other:

The following questions ONLY apply to interviewers who are ONLY processors (not those that are fishers and processors)

2.11	 How much did you earn from your last sale of beche-de-mer? (Respondents can list total number of pieces or total weight if known) (a) FJ\$ (b) How many pieces in total was that if known? (c) How many kg in total was that if known?
2.12	Do you have any other source of income? Yes (Go to Q2.12)
2.13	Over the last two weeks how much did you earn from all other income sources? (Make sure respondents do not include money made from sea cucumbers) FJ\$
2.14	Are you satisfied with the income you get for processed sea cucumbers? □ Very satisfied □ Mostly satisfied □ Very unsatisfied □ Indifferent

QUESTIONNAIRE 3 Boat owners providing transport to sea cucumber areas WCS

Surve	y Number Date of Interview Interviewer's Name
3.1	Who do you work for? Own self A buyer A processor An exporter Other
3.2	<i>How many boats do you own?</i> □ 1 □ 2 □ 3 □ >3
3.3	On average how many fishers do you take per trip for collecting sea cucumbers? fishers/trip
3.4	Approximately how many sea cucumber related trips are you doing per week? trips/week
3.5.	Approximately how many sea cucumber related trips are you doing per week? trips/month
3.6	How many hours (on average) do you remain out at sea with the sea cucumber fishers? $\Box < 1$ $\Box 1$ $\Box 2$ $\Box 3$ $\Box 4$ $\Box 5$ $\Box > 5$
3.7	What is the size of the boat you own? feetfeet
3.8	Do you also collect sea cucumbers during these fishing trips? □ Most times □ Sometimes □ Rarely □ Never
3.9	What do you charge the sea cucumber fishers? □ per boat trip □ c) Nothing
3.10	How much income do you make per week from hiring out your boat? FJ\$/week
3.11	What are the costs of transporting sea cucumbers?

Responses	Cost	
Gas/ petrol (per week)		
Boat maintenance (per month)		
License (yearly)		
Insurance (yearly)		
Interest on loan (monthly)		
Other:		

3.12 Are you satisfied with the income you get from transporting fishers/ boat rental?

□ Very satisfied

□ Mostly satisfied □ Not satisfied □ Very unsatisfied □ Indifferent



QUESTIONNAIRE 4 Sea Cucumber or Beche-de-Mer Transporter

Survey	ey Number Date	e of Interview Int	erviewer's Name	
4.1	What type of product are you t	ransporting?		
	Live sea cucumbers	Partially processed	Fully Processed	
4.2	Who do you work for?			
4.3	Who did you collect sea cucum	bers from?		
	□ Local fishers □ Loca	al processor 🛛 🗆 Local Tra	der 🗌 Other	
4.4	What type of vehicle did you ho	ave to transport sea cucumbers	or beche-de-mer?	
	□ Refrigerated truck □ Tru	uck 🗌 Van 🗌 Car	🗆 Bus 🛛 Boat	□ Other
4.5	How many kilograms of sea cu	cumber or beche-de-mer could	you transport in one load?	
	kg kg k number of pieces	Wet Weight / Dry Weight (pleas	e circle)	
4.6	Where are you delivering the se	ea cucumbers or beche-de-mer	to?	
	□ Gold Hold □ Flysha □ Amigo Trading □ Tuvu S □ Best Seafoods □ Other		□ Star Dragon ng	
4.7	What did you charge for transp	portation of sea cucumber or be	eche-de-mer? FJ\$	

4.8 What are the costs of transporting sea cucumber?

Items	Cost (FJ\$)	Items	Cost (FJ\$)
Gas/ petrol (per week)			
Vehicle maintenance (per month)			
License (yearly)			
Insurance (yearly)			
Interest on loan (monthly)			
Other:			



QUESTIONNAIRE 5 Exporter

Survey	/ Number	Date of Interview	Interviewer's	Name	
5.1	What do you export?	rs		l sea cucumbers (com r lucts	•
5.2	Which partially proce	essed sea cucumbers do you e n 🛛 Raw Frozen 🗌 Full dried	xport? (tick all that app. Boiled, Salted froze Other	en	
5.3	How many employee	es do you employ for different			aging, shipment)
5.4	<i>Who do you buy sea</i> Local fishers	cucumbers from? (tick all that	apply)	n 🗆 Others	
5.5	Do you import sea cu (tick all that apply) D No Samoa	icumbers or beche-de-mer fro	om neighbouring Pacific □ Kiribati □ Tonga	c Island Countries, for I Marshall Islands Vanuatu	re-export?
5.6	· · · · ·	ne sea cucumbers to? Chinese ports: Taiwan New Zealand	□ Singapore □ Other	🗆 South Korea	

5.7 How many of your sea cucumbers or beche-de-mer spoil and you are unable to export? Please answer in kg/dry, kg/wet, number of pieces or percentages.

Species	Under size		Improper process					mold or other spoilage
		Not dried properly	Not smoked properly	Not cut properly	Sand / debris	Skin damaged	Over dried	
White teatfish (<i>H. fuscogilva</i>)								
Black teatfish (H. whitmaei)								
Prickly redfish (T. ananas)								
Stonefish (A. lecanora)								
Deepwater red fish (A. echinites)								
Hairy blackfish (A. miliaris)								
Deepwater blackfish (A. palauensis)								
Surf red fish (A. mauritiana)								
Eleph. trunkfish (<i>H. fuscopunctata</i>)								
Leopardfish / tigerfish (<i>B. argus</i>)								
Brown sandfish (<i>B. vitiensis</i>)								
Curryfish (S. hermanni)								
Greenfish (S. chloronotus)								
Amberfish (T. anax)								
Chalk fish (B. marmorata)								
Snakefish (<i>H. coluber</i>)								
Sandfish (<i>H. scabra</i>)								
Lolly fish (<i>H. atra</i>)								
Pinkfish (<i>H. edulis</i>)								
Golden sandfish (<i>H. lessoni</i>)								
Dragonfish (S. horrens)								
Flowerfish (<i>P. graeffei</i>)								

5.8 What species of sea cucumbers do you export from Fiji, and what is the purchase price?

Species	Price of fresh / raw sea cucumbers (\$/kg wet)	Price processed sea cucumbers (\$/kg dry)	Price semi processed sea cucumbers (\$/kg wet) (boiled/ salted)	Price processed sea cucumbers (\$/kg wet) semi dry	Quantity re- processed (kg/dry)	Quantity discarded as waste (#pieces or kg dry)
White teatfish (H. fuscogilva)						
Black teatfish (H. whitmaei)						
Prickly redfish (T. ananas)						
Stonefish (A. lecanora)						
Deepwater red fish (A. echinites)						
Hairy blackfish (A. miliaris)						
Deepwater blackfish (A. palauensis)						
Surf red fish (A. mauritiana)						
Eleph. trunkfish (<i>H. fuscopunctata</i>)						
Leopardfish / tigerfish (B. argus)						
Brown sandfish (B. vitiensis)						
Curryfish (<i>S. hermanni</i>)						
Greenfish (S. chloronotus)						
Amberfish (T. anax)						
Chalk fish (B. marmorata)						
Snakefish (H. coluber)						
Sandfish (<i>H. scabra</i>)						
Lolly fish (<i>H. atra</i>)						
Pinkfish (<i>H. edulis</i>)						
Golden sandfish (<i>H. lessoni</i>)						
Dragonfish (S. horrens)						
Flowerfish (P. graeffei)						

^{5.9} On average, how many sea cucumber or beche-de-mer shipments do you have per year?

5.10 What size are your shipments?

5.11 What was the cost of shipping to the destination? (price/kg, price/ton, etc.)

	Air		Ship	
Destination	Cost	Weight	Cost	Weight
Hong Kong				
Singapore				
Taiwan				
Japan (name city)				
South Korea (name city)				
Vietnam (name city)				
Other:				

5.12 What were your other costs in FJ\$?

(Examples: labour, export taxes, rent, permits, fees, freight, insurance, travel, etc.)

One off costs	Cost:	-	Ongoing costs	Cost
		-		
		_		
		-		
		-		
		-		
		-		
		-		
		1		
		_		
What is your total annual cost of op	perations?		FJ\$ /year	
Were processors adequately trained Yes No	d to meet demar	ids of e	xport market?	
Do you provide any training to proc □ Yes □ No	essors?			
Do you also process sea cucumbers □ Yes □ No	to ensure qualit	y proce	ssing?	
What type of processing method do	o you use? (pleas	e desci	ibe in detail)	
Where in the processing method do	you think the p	roblem	s occur that lead to value loss	;?
How do you overcome the problem	s addressed abo	ve?		
There are some published reports the			s Grade B prices even though	it is a Grade A Produc
How can you address this? Can you	give some exam	pics.		
How can you address this? Can you	give some exam			

	Species	Trade names	Price Buy fresh sea cucumbers (\$/kg)	Price buy p sea cucum			
1	Actinopyga echinites	Deepwater red fish					
2	Actinopyga lecanora	Stonefish					
3	Actinopyga mauritiana	Surf red fish					
4	Actinopyga miliaris	Hairy blackfish					
5	Actinopyga palauensis	Deepwater blackfish					
6	Bohadschia argus	Leopardfish /tigerfish					
7	Bohadschia marmorata	Chalk fish					
8	Bohadschia vitiensis	Brown sandfish					
9	Holothuria scabra	Sandfish					
10	Holothuria atra	Lolly fish					
11	Holothuria coluber	Snakefish					
12	Holothuria edulis	Pinkfish					
13	Holothuria fuscogilva	White teatfish,					
14	Holothuria fuscopunctata	Elephant trunkfish					
15	Holothuria lessoni	Golden sandfish					
16	Holothuria whitmaei	Black teatfish					
17	Pearsonothuria graeffei	Flowerfish					
18	Stichopus chloronotus	Greenfish					
19	Stichopus hermanni	Curryfish					
20	Stichopus horrens	Dragonfish					
21	Thelenota ananas	Prickly redfish					
22	Thelenota anax	Amberfish					
Did tl Did p	ne importer(s) that you worked ne importer pay more for higher ricing change at different times n was the best time during the y	value species of beche-de-m of the year?	ner?	☐ Yes ☐ Yes ☐ Yes	□ No □ No □ No		
	n was the worst time of year to s						
vviici	i was the worst time of year to .						
What were the biggest challenges in exporting beche-de-mer?							
b)							
b) c)							
b) c) d)							
b) c) d) e)							
b) c) d) e) What		ink are possible growth area	15?				

d)

e)

•

Surve	s QUESTIONNAIRE 6 Provide supporting services to the sea cucumber fishery in Fiji
Surve	
6.1	What company do you work for?
6.2	What is the primary purpose of the company?
6.3	What service do you provide? (if multiple, list all relevant)
	a)
	b)
	c)
	d)
	e)
6.4	Approximately how many hours a week do you spend providing these services?(hours / week)
6.5	What income do you earn from providing these services? FJ\$/week

W	CS QUESTIONNAIRE 7 Providing monitoring / law enforcement / resource management / verification services for the sea cucumber fishery in Fiji
Surve	y Number Date of Interview Interviewer's Name
7.1	What organisation / agency do you work for?
7.2	What is work do you do with the sea cucumber fishery in Fiji? Please list the services you provide.
	a)
	b)
	c)
	d)
	e)
7.3	How many staff do you have working with you on sea cucumber fisheries?
7.4	Approximately how many hours a week do you spend providing these services? hours/week
7.5	How much financial resources do you allocate to working on sea cucumber fisheries?(FJ\$ / year)



QUESTIONNAIRE 8 Sea cucumbers sellers at local markets

Surve	ey Number Date of Interview	v Interviewer's Nan	ne	
8.1	What type of sea cucumber product do you	□ Dried sea cucumbers	□ Boiled sea cucumb	ers
	Cooked as part of a local dish	□ Other		
8.2	If you sell cooked as part of a local dish, plea	ase provide details:		
	Dish 1:	Species	Price: FJS	\$
	Dish 2:	Species	Price: FJ	\$
	Dish 3:	Species	Price: F.	J\$
8.3	Where do you get your sea cucumbers from Caught self Caught br Bought from a trader Other	y family members 🛛 🗆 Boug	ght from other fishers	
8.4	Which local markets do you sell at?			
8.5	How many days per week do you sell sea cu	cumbers?		
8.6	How many months of the year do you sell se	ea cucumbers?		
8.7	How much do you make each week from the	e sale of sea cucumbers? FJ\$		
8.8	Are you satisfied with the income you get fr □ Very satisfied □ Mostly satisfied	rom selling sea cucumbers at the l	local markets?	🗆 Indifferent

8.9 Which species do you sell, and how much did you buy sea cucumbers for (if you are not the fisher)? Note that this will only include species that are sold raw, dried or boiled only (not as a local dish)

	Fijian names	Trade names (species)	Price bought (wet)	Price sold (wet)	Price bought (dry)	Price sold (dry)
1	Sucuwalu	White teatfish (H. fuscogilva)				
2	Loaloa	Black teatfish (<i>H. whitmaei</i>)				
3	Sucudrau	Prickly redfish (T. ananas)				
4	Dri vatu	Stonefish (A. lecanora)				
5	Tarasea	Deepwater red fish (A. echinites)				
6	Dri, Driloa	Hairy blackfish (A. miliaris)				
7	Dri ni cakau	Deepwater blackfish (A. palauensis)				
8	Vula ni cakau	Surf red fish (A. mauritiana)				
9	Tina-ni-dairo, Dairo ni toba	Elephant trunkfish (<i>H. fuscopunctata</i>)				
10	Vulu wadrawadra	Leopardfish /tigerfish (B. argus)				
11	Vula	Brown sandfish (<i>B. vitiensis</i>)				
12	Laulevu	Curryfish (<i>S. hermanni</i>)				
13	Dri-votovoto, Barasi	Greenfish (S. chloronotus)				
14	Basi, 4 Corner	Amberfish (<i>T. anax</i>)				
15	Mundra	Chalk fish (B. marmorata)				
16	Yarabale	Snakefish (<i>H. coluber</i>)				
17	Dairo, Curuki	Sandfish (<i>H. scabra</i>)				
18	Loliloli	Lolly fish (<i>H. atra</i>)				
19	Loli piqi	Pinkfish (<i>H. edulis</i>)				
20	Dairo kula	Golden sandfish (H. lessoni)				
21	Katapila	Dragonfish (S. horrens)				
22	Senikau	Flowerfish (<i>P. graeffei</i>)				



QUESTIONNAIRE 9 Serve beche-de-mer in the restaurant

ey Number	. Date of Interview	Interviewer's Nar	me					
What is the name of your restaurant?								
What is your position/responsibilities in the restaurant?								
What are the most popular beche-de-mer dishes on your menu? (list dishes and price)								
a)								
b)								
c)								
d)								
e)								
Who purchases the sea cucumbers for your restaurant?								
Who does the restaurant ((tick all that apply) Local fisher	<i>buy from?</i>	□ Local trader	□ Other:					
Where there issues with product quality?								
What were the issues, if a (tick all that apply) Too small Too big Not dried properly Not smoked properly Not cut properly Not cut properly Not frozen properly	opply)							
<i>Is there seasonality to the demand of beche-de-mer in the restaurant?</i> □ Yes □ No								
If so, when is the beche-de-mer in high demand? (months of the year)								
	What is the name of your What is your position/res What are the most popula (list dishes and price) a) b) c) d) e) Who purchases the sea co Who does the restaurant (tick all that apply) Local fisher Where there issues with p Yes No What were the issues, if o (tick all that apply) Too small Too big Not dried properly Not cut properly Not frozen properly Is there seasonality to the Yes No If so, when is the beche-d (months of the year)	What is the name of your restaurant? What is your position/responsibilities in the restaurant What are the most popular beche-de-mer dishes on (list dishes and price) a) a) b) c) d) e) Who purchases the sea cucumbers for your restaurant Who does the restaurant buy from? (tick all that apply) Local fisher Vhere there issues with product quality? Yes No What were the issues, if any? (tick all that apply) Too small Burn marks Not dried properly Skin not in t Not smoked properly Skin not in t Not frozen properly Mold or other Not frozen properly Other: Is there seasonality to the demand of beche-de-mer Yes No If so, when is the beche-de-mer in high demand?	What is your position/responsibilities in the restaurant? What are the most popular beche-de-mer dishes on your menu? (list dishes and price) a) a) b) c) c) d) e) Who purchases the sea cucumbers for your restaurant? Who does the restaurant buy from? (tick all that apply) Local fisher Where there issues, if any? (tick all that apply) Too small Burn marks Too big Too much sand/other material inside Not dried properly Skin not in tact Not dried properly Skin not in tact Not frozen properly Not frozen properly Not frozen properly Not frozen properly Yes Is there seasonality to the demand of beche-de-mer in the restaurant? If so, when is the beche-de-mer in high demand? (months of the year) When is it in low demand?					

9.11 What species do you buy, and what price do you pay?

	Fijian names	Trade names (species)	Price bought (dry) (FJ\$)	Price bought (wet) (FJ\$)	Restaurant Menu price (for different size dishes)		
					Small	Medium	Large
1	Sucuwalu	White teatfish (H. fuscogilva)					
2	Loaloa	Black teatfish (H. whitmaei)					
3	Sucudrau	Prickly redfish (T. ananas)					
4	Dri vatu	Stonefish (A. lecanora)					
5	Tarasea	Deepwater red fish (A. echinites)					
6	Dri, Driloa	Hairy blackfish (A. miliaris)					
7	Dri ni cakau	Deepwater blackfish (A. palauensis)					
8	Vula ni cakau	Surf red fish (A. mauritiana)					
9	Tina-ni-dairo,	Elephant trunkfish (<i>H.</i>					
	Dairo ni toba	fuscopunctata)					
10	Vulu wadrawadra	Leopardfish /tigerfish (B. argus)					
11	Vula	Brown sandfish (B. vitiensis)					
12	Laulevu	Curryfish (S. hermanni)					
13	Dri-votovoto, Barasi	Greenfish (S. chloronotus)					
14	Basi, 4 Corner	Amberfish (T. anax)					
15	Mundra	Chalk fish (B. marmorata)					
16	Yarabale	Snakefish (<i>H. coluber</i>)					
17	Dairo, Curuki	Sandfish (<i>H. scabra</i>)					
18	Loliloli	Lolly fish (<i>H. atra</i>)					
19	Loli piqi	Pinkfish (H. edulis)					
20	Dairo kula	Golden sandfish (<i>H. lessoni)</i>					
21	Katapila	Dragonfish (S. horrens)					
22	Senikau	Flowerfish (<i>P. graeffei</i>)					

9.12 What is the nationality of the customers that are most frequently ordering beche-de-mer dishes on the menu? (please rank, with 1=most frequent nationality)

Chinese	🗆 Japanese	🗆 i-Taukei	🗆 Rotuman	🗌 Indian
🗆 European	🗆 Don't Know	🗆 Other:		

9.13 Do you know if any species of sea cucumber are endangered and should not be bought/sold? □ Yes □ No

For yes, "yes" please state which ones





